



"These are super sleek, clean, and make great use of product. I liked the custom-nature of the design." Ted van der Linden DPR Director of Sustainability 2 SLOAN,

It all starts with the AirBasin™

Each component of the AER-DEC™ is designed to create a fully integrated system. The key to that integration is the patent-pending AirBasin™ that redirects air and water flow to eliminate backsplash and updraft.

Visually the AER-DEC is stunning. An elegant monolithic base is simple and clean in its form. The soap dispenser, faucet and hand dryer provide a harmonious, beautiful aesthetic. Countless options in size, material, color and configuration give the flexibility to fit any space or style.

The touch-free, hygienic design of the AER-DEC saves water, reduces energy consumption, and eliminates the need for paper towels. It's good for the environment. Good for the user. Good for business.



The AER-DEC experience is made possible by innovative air dam technology that redirects air and water to eliminate backsplash and updraft.



Sloan® Touch-Free Soap Dispenser

Imagine never having to touch a soap dispenser again. The Sloan® touch-free soap dispenser uses Active Infrared sensing to deliver a pre-measured application of soap. Not only does this reduce waste and eliminate soap drips on sink decks, it also improves hygiene. With a low soap indicator light and easily replaced refill bottle, routine maintenance couldn't be simpler.



Touch-free operation improves hand washing hygiene

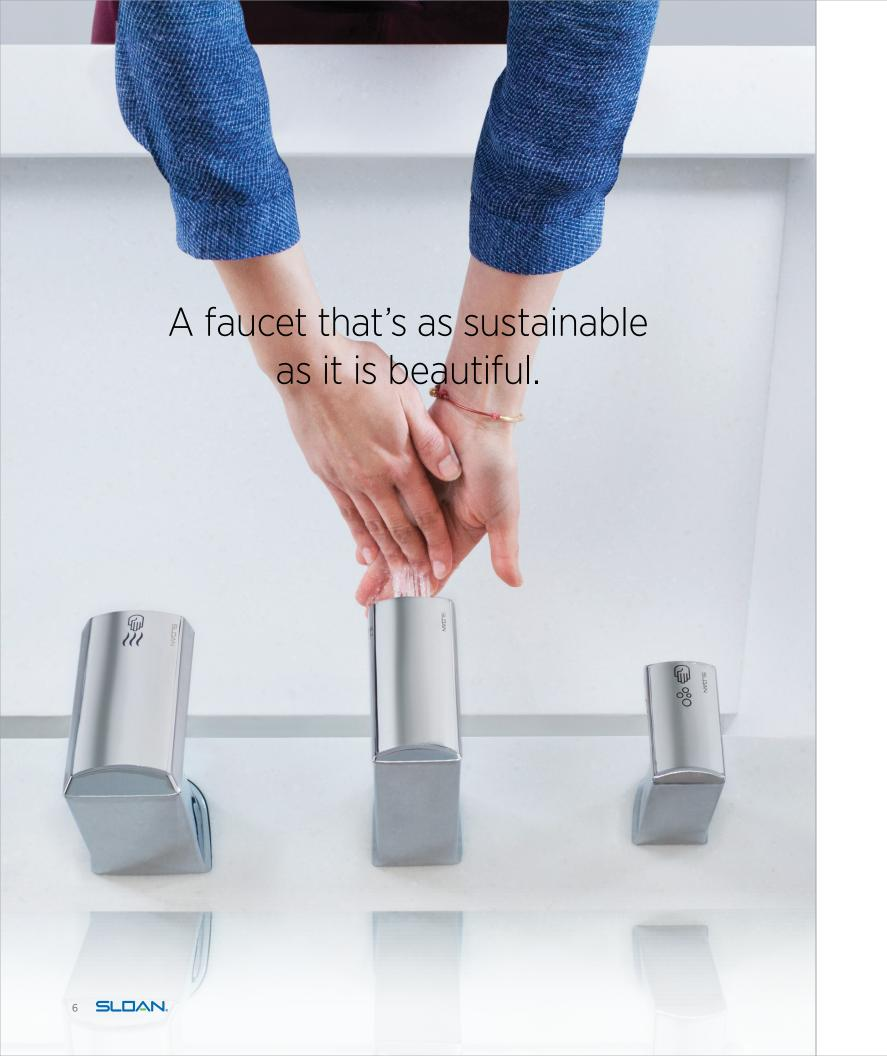


Dispenses a pre-measured application of soap to reduce soap waste



Low soap indicator light makes for easier maintenance





BASYS® Sensor-Activated Faucet

The flexibility of the BASYS® sensor-activated faucet is revolutionary. Everything, from body type to power source to flow rate, can be customized, all without compromising the elegant design you expect from Sloan®. The BASYS faucet is comprehensively field researched and meticulously engineered to suit even the most demanding environments.



Active Infrared sensing for hygienic touch-free operation



Multiple body types provide visual and functional options



Battery, solar or hardwire offers multiple power options and energy conservation



Adjustable flow rates ranging from .5 gpm to 1.5 gpm saves water





Sloan® High-Speed Hand Dryer

Finally a hand dryer where you need it. The AER-DEC™ brings the power and innovation of Sloan® hand dryer off the wall and right to your hands. Our engineers and designers have collaborated together to produce a deck mounted hand drying system that delivers quiet and clean air flow, while using less energy. Equipped with a pioneering sound suppression system and HEPA Air Filter, the Sloan hand dryer completes the hygienic, touch-free hand washing experience.



Adjustable sound suppression air delivery system is quieter than conventional hand dryers



HEPA Air Filter removes 99% of bacteria



Uses less energy than conventional hand dryers



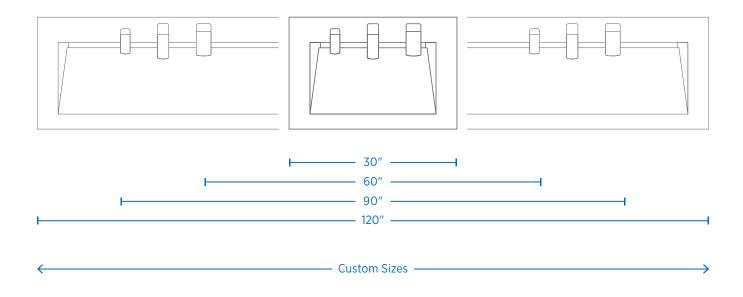
On/off heat option reduces energy use

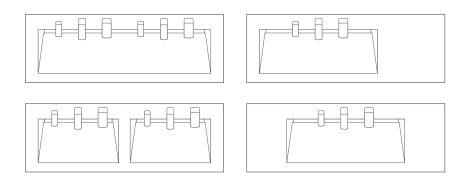


Design your AER-DEC™

Choose a standard or custom width

Basins can be ordered in custom widths or in standard increments of 30. 60, 90 or 120 inches. Build your washroom around the AER-DEC™, or the AER-DEC around your existing washroom. The basin can be custom designed to accommodate your specific needs.



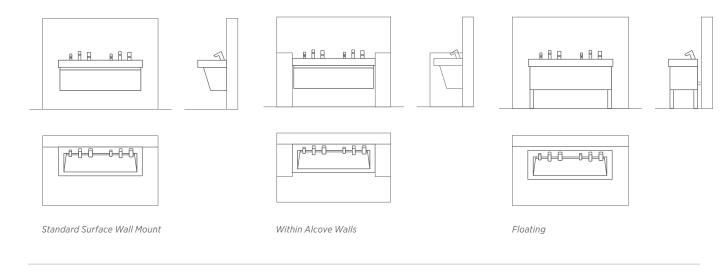


Choose a configuration

Basins can be centered or offset based on traffic flow or space restrictions. All basins are 23.5 inches deep and 5 inches thick and can be trough style or include individual stations. The AER-DEC meets ADA requirements if properly installed.

Choose a mounting option

Whether you want your basin to float, fit into an alcove, or stand on its own, it is all possible with the AER-DEC™ Integrated Sink.







ANTARCTICA



BLUE PEBBLE









The AirBasin™ can be made from your choice of Quartz (Silestone® or DuPont™ Zodiaq®) or one of more than a 100+ colors of DuPont™ Corian®.















Optional Enhancements

The AER-DEC can use LED technology to light the space in a way that matches your design. At the touch of a remote, change the color to match your brand, the season or your local team as they prepare for the big game.

Other options include coat and purse hooks, custom trash receptacles and more.

10 SLDAN, sloanvalve.com/aer-dec | 800.982.5839 11

AER-DEC[™] Specifications









	Sloan® Soap Dispenser	BASYS® Faucet	Sloan® Hand Dryer	AirBasin™
SIZE	Width: 2.00 inches (50.8 mm) Depth: 4.40 inches (118 mm) Height: 4.50 inches (114.3 mm)	Width: 2.00 inches (50.8 mm) Depth: 6.50 inches (165.1 mm) Height: 6.50 inches (165.1 mm) Measurements shown are for BASYS MID	Width: 3.00 inches (76.2 mm) Depth: 6.51 inches (165.4 mm) Height: 5.62 inches (142.7 mm)	30 inches, 60 inches, 90 inches, 120 inches or custom
COLOR	Chrome	Chrome	Chrome	100+ Corian® colors
MATERIAL	Zinc	Zinc	Zinc	DuPont™ Corian® or Quartz
DETAILS	 One piece construction Active Infrared sensor Easy loading disposable soap refills Low soap level indicator Foam soap refill of 1,000 mL Dispenses 1.2 mL of pre-measured soap 120 VAC plug-in 	 All serviceable components above deck Active Infrared sensor (optional capacitance sensing) Supply strainer serviceable from above deck Single hole installation Adjustable time-outs Mechanical mixing, integral to spout, optional Faucet can be configured to add solar and/or LCD display One tool service Gold plated electrical contacts Choice of battery, solar harvesting, or plug-in AC adapter. 	 Active Infrared sensor Adjustable speed and sound suppression air delivery system for quietest operation 67 dB - 75 dB HEPA Air Filter removes 99% of bacteria at 0.3 microns Uses less energy than conventional hand dryers 95% cost savings over paper towel use Eliminates paper towel maintenance and waste Helps qualify for several LEED® v4 credits 1440 watts / 110 volts / 12 amps Plug in or hard wired 	Built in air dam technology Highly functional ergonomic hand washing basin A monolithic console Surface, alcove, or floating mount Corian® available in 100+ colors Available in Quartz (Silestone® or DuPont™ Zodiaq®) Basins can be sized to project requirements Eliminates backsplash and updrafts Build into your design or build around it Easy installation

WARRANTY 3 year warranty for the AER-DEC™ Integrated Sink (limited – see sloanvalve.com for details)


adapter



ADA compliant if properly

installed

For more information about AER-DEC, please visit sloanvalve.com/aer-dec or call 800.982.5839.



sloanvalve.com/aer-dec | 800.982.5839



Sloan Headquarters 10500 Seymour Avenue Franklin Park, IL 60131 U.S.A.