TOTO® COMMERCIAL PRODUCTS

TOUCHLESS PUBLIC RESTROOMS



The security of TOUCHLESS

A new world. A better way to clean.




SCAN CODE









ICON GUIDE

EFV & AUTO FAUCET



ECOPOWER®



AUTO FLUSH

EcoPower indicates sensor faucets and flush valves that are powered by flowing water.

No need to touch buttons or handles and never worry about someone forgetting to flush — it's automatic after each use.

CODES & STANDARDS



ADA



WATERSENSE®



CEC

Product complies with Americans with Disabilities Act guidelines.

Product that meets EPA standards for water efficiency and performance criteria.

Product meets California Energy Commission requirements.

AWARDS



IF DESIGN AWARD



GREEN GOOD DESIGN AWARD An internationally renowned design award since 1953. It is held at iF International Forum design GmbH in Hannover, Germany. Products whose aesthetics, functionality, and innovativeness have been strictly examined and recognized by design experts.

Hosted by the Chicago Athenaeum Museum of Architecture and Design and the European Centre for Architecture Art Design and Urban Studies in Ireland. A global environmental award that began in 2009 with the aim of reforming awareness through sustainable design.



TOUCHLESS PUBLIC RESTROOMS

Offer a Clean, Comfortable Experience and Help Protect the Environment

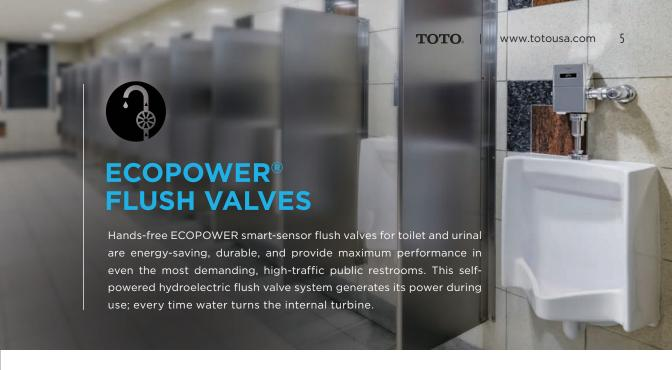
Today more than ever before, patrons want to decrease public restroom touchpoints as much as possible. From no-touch faucets and flush valves to automatic soap dispensers and hand dryers, TOTO's hands-free products give patrons confidence that their restroom experience will be clean, comfortable, and convenient. In addition, TOTO's stylish, high-performance sensor products save energy, water, time, and money without sacrificing an ounce of performance. Facilities around the globe choose TOTO's innovative sensor products for their public restrooms to offer patrons a clean, comfortable experience and help protect the environment.

www.totousa.com/touchless



SCAN CODE TO PLAY VIDEO





AUTO-FLUSH TOILETS AND URINALS

ECOPOWER CONCEALED

TOILET FLUSH VALVE

TET2UAR - 1.0 GPF TET2LAR - 1.28 GPF

TET2GAR - 1.6 GPF

URINAL FLUSH VALVE

TEU2UAR - 0.125 GPF

TEU2LAR - 0.5 GPF

ECOPOWER EXPOSED

TOILET FLUSH VALVE

TET1UAR - 1.0 GPF* TET1LAR - 1.28 GPF* TET1GAR - 1.6 GPF

URINAL FLUSH VALVE

TEU1UAR - 0.125 GPF* TEU1LAR - 0.5 GPF* TEU1GAR - 1.0 GPF









ECOPOWER CONCEALED

TOILET FLUSH VALVE

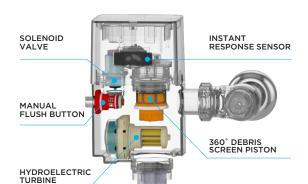
TET3UAR - 1.0 GPF TET3LAR - 1.28 GPF TET3GAR - 1.6 GPF

URINAL FLUSH VALVE

TEU3UAR - 0.125 GPF TEU3LAR - 0.5 GPF







- No daily usage minimum required
- Self-adjusting smart-sensor technology does not require manual calibration, for fast, easy installation
- Retrofitting to convert manual flush valve to smart-sensor flush valve
- Available in exposed and concealed valve styles
 - * Reclaimed water options available



SCAN CODE TO VIEW ECOPOWER FLUSH VALVES

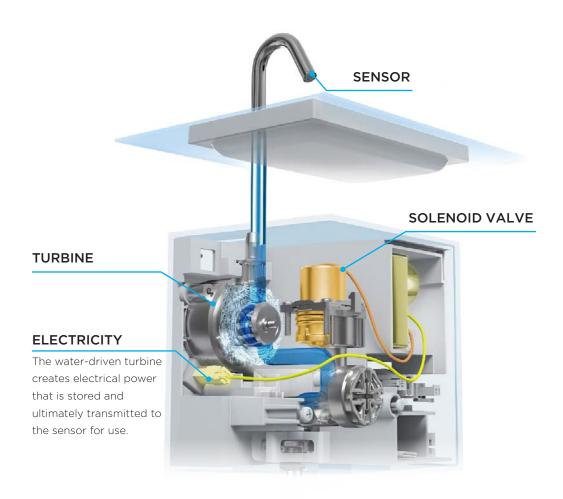


ECOPOWER® FAUCETS

ECOPOWER smart-sensor faucets harness the energy of running water to power themselves, saving water and energy. These hands-free faucets replenish their charge with every use.



ECOPOWER®



WATER SAVINGS 0.35 gallon / min 0.5 gallon / min



SOFT FLOW



TOUCHLESS FAUCETS

AXIOM®

AXIOM®
ECOPOWER FAUCET
T25S51E (0.5 GPM/0.08 GPC)
T25S53E (0.5 GPM/0.17 GPC)
T25S32E (0.35 GPM/0.12 GPC)
AC POWER FAUCET
T25S51A (0.5 GPM/0.17 GPC)
T25S53A (0.35 GPM/0.17 GPC)
T25S32A (0.35 GPM/0.12 GPC)







AXIOM VESSEL

AXIOM VESSEL ECOPOWER FAUCET T25T51E (0.5 GPM/0.08 GPC) T25T53E (0.5 GPM/0.17 GPC) T25T32E (0.35 GPM/0.12 GPC) AC POWER FAUCET

T25T51A (0.5 GPM/0.08 GPC) T25T53A (0.5 GPM/0.17 GPC) T25T32A (0.35 GPM/0.12 GPC)





AXIOM WALL-MOUNT

ACLOM WALL-MOUNT ECOPOWER FAUCET T25L51E (0.5 GPM/0.08 GPC) T25L53E (0.5 GPM/0.17 GPC) T25L32E (0.35 GPM/0.12 GPC) AC POWER FAUCET

T25L51A (0.5 GPM/0.08 GPC) T25L53A (0.5 GPM/0.17 GPC) T25L32A (0.35 GPM/0.12 GPC)





GC ECOPOWER FAUCET 721S51E (0.5 GPM/0.08 GPC) 721S53E (0.5 GPM/0.17 GPC) 721S32E (0.35 GPM/0.12 GPC) AC POWER FAUCET 721S51A (0.5 GPM/0.08 GPC) 721S53A (0.5 GPM/0.17 GPC) 721S32A (0.35 GPM/0.12 GPC)











GE ECOPOWER FAUCETT20S51E (0.5 GPM/0.08 GPC)
T20S53E (0.5 GPM/0.17 GPC) T20S32E (0.35 GPM/0.12 GPC)
AC POWER FAUCET T20S51A (0.5 GPM/0.08 GPC) T20S53A (0.5 GPM/0.17 GPC) T20S32A (0.35 GPM/0.12 GPC)







GM ECOPOWER FAUCET 722S51E (0.5 GPM/0.08 GPC) 722S53E (0.5 GPM/0.08 GPC) 722S32E (0.35 GPM/0.12 GPC) AC POWER FAUCET T22S51A (0.5 GPM/0.08 GPC) T22S53A (0.5 GPM/0.17 GPC) T22S32A (0.35 GPM/0.12 GPC)

(A) CAL Green







GOOSENECK ECOPOWER FAUCET 724551E (0.5 GPM/0.08 GPC) 724553E (0.5 GPM/0.17 GPC) 724532E (0.35 GPM/0.12 GPC) AC POWER FAUCET T24S51A (0.5 GPM/0.08 GPC) T24S53A (0.5 GPM/0.17 GPC) T24S32A (0.35 GPM/0.12 GPC)





GOOSENECK VESSEL ECOPOWER FAUCET T24T5IE (0.5 GPM/0.08 GPC) T24T53E (0.5 GPM/0.17 GPC) T24T32E (0.35 GPM/0.12 GPC) AC POWER FAUCET T24T5IA (0.5 GPM/0.08 GPC) T24T5IA (0.5 GPM/0.17 GPC) T24T32A (0.35 GPM/0.12 GPC)



















SCAN CODE TO VIEW TOUCHLESS **FAUCETS**





TOUCHLESS FAUCETS

HELIX®
ECOPOWER FAUCET
T26S51E (0.5 GPM/0.08 GPC)
T26S53E (0.5 GPM/0.17 GPC)
T26S32E (0.35 GPM/0.12 GPC)
AC POWER FAUCET
T26S51A (0.5 GPM/0.08 GPC)
T26S53A (0.5 GPM/0.17 GPC)
T26S32A (0.35 GPM/0.12 GPC)









HELIX VESSEL ECOPOWER FAUCET T26T51E (0.5 GPM/0.08 GPC) T26T53E (0.5 GPM/0.17 GPC) T26T32E (0.35 GPM/0.12 GPC) AC POWER FAUCET T26T51A (0.5 GPM/0.08 GPC) T26T53A (0.5 GPM/0.17 GPC) T26T32A (0.35 GPM/0.12 GPC)









HELIX WALL-MOUNT

HELIX WALL-MOUNI ECOPOWER FAUCET T26L51E (0.5 GPM/0.10 GPC) T26L53E (0.5 GPM/0.17 GPC) T26L32E (0.35 GPM/0.12 GPC) AC POWER FAUCET T26L51A (0.5 GPM/0.08 GPC) T26L53A (0.5 GPM/0.17 GPC) T26L32A (0.35 GPM/0.12 GPC)









LIBELLA SEMI-VESSEL

LIBELLA SEMI-VESSEL ECOPOWER FAUCET 723M5IE (0.5 GPM/0.08 GPC) 723M53E (0.5 GPM/0.17 GPC) 723M32E (0.35 GPM/0.12 GPC) AC POWER FAUCET 723M5IA (0.5 GPM/0.08 GPC) 723M53A (0.5 GPM/0.17 GPC) 723M32A (0.35 GPM/0.12 GPC)









LIBELLA® WALL-MOUNT L

LIBELLA® WALL-MOUNT L ECOPOWER FAUCET T23L51E (0.5 GPM/0.08 GPC) T23L53E (0.5 GPM/0.17 GPC) T23L53E (0.35 GPM/0.12 GPC) AC POWER FAUCET T23L518 (0.5 GPM/0.08 GPC) T23L53A (0.5 GPM/0.17 GPC) T23L53A (0.75 GPM/0.17 GPC) T23L32A (0.35 GPM/0.12 GPC)









STANDARD-R
ECOPOWER FAUCET
T2853IE (1.05PM/0.18 GPC)
T2855IE (0.5 GPM/0.08 GPC)
T28553E (0.5 GPM/0.17 GPC)
T2853E (0.35 GPM/0.17 GPC)
T2853LA (1.05 GPM/0.18 GPC)
T2851A (1.05 GPM/0.08 GPC)
T28551A (0.5 GPM/0.08 GPC)
T28553A (0.5 GPM/0.12 GPC)
AC FAUCET + EWATER
T2855IA (0.5 GPM/0.08 GPC) T28S51S (0.5 GPM/0.08 GPC)









STANDARD-S ECOPOWER FAUCETT27S11E (1.0 GPM)
T27S51E (0.5 GPM/0.08 GPC) T27S51E (0.5 GPM/0.08 GPC) T27S53E (0.5 GPM/0.17 GPC) T27S32E (0.35 GPM/0.12 GPC) AC POWER FAUCET T27S1IA (1.0 GPM) T27S5IA (0.5 GPM/0.08 GPC) T27S53A (0.5 GPM/0.17 GPC) T27S32A (0.35 GPM/0.12 GPC)





TOUCHLESS FAUCET CONTROLLER WITH HEATER AC POWER CONTROLLER REAH03B1U



*For use with 0.5 gpm flow control, 0.08 gpc, 10 sec ondemand flow TOTO Touchless Faucet

SOAP DISPENSERS

TOTO soap dispensers offer touchless operation with foaming soap for a hygienic handwashing experience.



TOTO

HANDS-FREE SOAP DISPENSERS

TOUCHLESS

SOAP DISPENSER - SQUARE
TES201AE (1 spout)
TES202AE (2 spouts)
TES203AE (3 spouts)
SOAP DISPENSER - SQUARE
WITH SUBTANK
TES204AE (2 spouts)
TES205AE (3 spouts)



TOUCHLESS

SOAP DISPENSER - SQUARE SEMI-VESSEL
TES201AF (1 spout)
TES202AF (2 spouts)
TES203AF (3 spouts)
SOAP DISPENSER - SQUARE SEMI-VESSEL
WITH SUBTANK

TES204AF (2 spouts) TES205AF (3 spouts)



TOUCHLESS

SOAP DISPENSER - SQUARE VESSEL
TES201AG (1 spouts)
TES202AG (2 spouts)
TES203AG (3 spouts)
SOAP DISPENSER - SQUARE VESSEL
WITH SUBTANK
TES204AG (2 spouts)
TES205AG (3 spouts)



TOUCHLESS

SOAP DISPENSER - ROUND TES201AB (1 spout) TES202AB (2 spouts) TES203AB (3 spouts) SOAP DISPENSER - ROUND WITH SUBTANK TES204AB (2 spouts) TES205AB (3 spouts)





TOUCHLESS

SOAP DISPENSER - ROUND VESSEL
TES201AD (1 spout)
TES202AD (2 spouts)
TES203AD (3 spouts)
SOAP DISPENSER - ROUND VESSEL
WITH SUBTANK
TES204AD (2 spouts)
TES205AD (3 spouts)



- TOTO's Soap Dispenser alerts your team when the dispenser needs to be refilled or if the controller is leaking
 Micro-sensor under the spout ensures accurate hand detection
- Auto-purge cycle prevents soap from clogging the spout



NO-TOUCH HAND DRYERS

CLEAN DRY

HIGH-SPEED HAND DRYER HDR130#SV **CLEAN DRY**

HIGH-SPEED HAND DRYER HDR101#WH





CLEAN DRY

HIGH-SPEED HAND DRYER HDR111#SS





CLEAN DRY

HIGH-SPEED HAND DRYER HDR120#WH









- Touchless Clean Dry Hand Dryers reduce energy use by 25% and are extremely quiet
- Low decibel rating between 55 and 62 dB



SCAN CODE TO VIEW CLEAN DRY HAND DRYERS





CATALOG.TOTOUSA.COM

ASK YOUR TOTO REPRESENTATIVE

HOW OUR TOUCHLESS PRODUCTS CAN BE IMPLEMENTED INTO SMART TECHNOLOGY SYSTEMS

TOTO USA, INC.

1155 SOUTHERN ROAD MORROW, GA 30260 800-350-8686

www.totousa.com

#KO-092021-TB Printed in the U.S.A. 09/21