







ILLONA



Features:

- Thinnest stackable glass wall frame in the industry.
- Five different configurations.
- Standard invisible hinges.
- Opening heights up to 9'10".
- Face applied muntins available.
- Low-iron glass standard.
 - Black, White, or custom RAL frame colors available.






LUNA

Features:

- Sliding-folding or center stacking configurations.
- Thin frame profiles for maximum day lighting.
- Acoustic performance of STC 43/db.
- Floor or top supported models.
- Low-profile floor guides.
- Openings heights to 9'10".
- Standard invisible hinges.
- Single or dual pass doors if configured as a pair.



Features:

- Up to STC 50 premium sound control.
- Variety of glass and rail finish options.
- Fully or Semi-Automatic electric seal operation.
- Battery back-up standard.
- Opening heights up to 14'9".
- Innovative concealed hinges for sleek aesthetics.
- Back painted writing surfaces.
- Inset pass doors are recognized as the most advanced design in the market.



Features:


- Panel to panel and floor bolt locks.
- Finish options for track and rails with powder coating.
- Available in multiple configurations from multi-directional, to hinged pairs, to curve and diverter.
- Industry leading warranty.

Features:

- Timber framed glass wall.
- Opening heights to 10'2" and unlimited widths.
- Hardware options include Polished Chrome, Satin Nickel, Antique or polished Brass, Oil-rubbed Bronze, or Matte Black.
- Operable full height pass doors locatable anywhere in opening

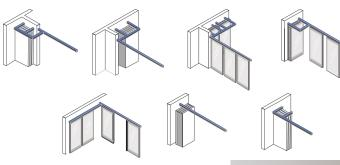






Luminous

	PRODUCT FEATURES							
Model	Pivot Door	Fully Automatic	Color Options	Continuously Hinged	Individual Panels	Paired Panels	Lock Options	STC
Stella	\checkmark	\checkmark	\checkmark		\checkmark		\checkmark	44 & 50
Luna	\checkmark			\checkmark	\checkmark		\checkmark	43
Ava	\checkmark		\checkmark			\checkmark	\checkmark	
Illona	\checkmark		\checkmark	\checkmark			\checkmark	35
Mata	\checkmark				\checkmark	\checkmark	\checkmark	

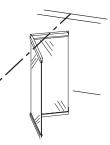


Individual Panels -Perpendicular, Parallel, Remote or Custom Stack (Stella, Luna, Ava, & Illona)

Individual panels are top supported by two (2) carriers that operate in the track system that allows panels to move and turn effortlessly through intersections that are engineered for heavy glass panels. The versatility of stack arrangements includes perpendicular stack, parallel stack, remote or curve & diverter.







Hinged Pairs Center Stack (Mata)

Hinged pair panels are panels hinged together in groups of two (2), unless otherwise specified. Panels are top-supported by one (1) carrier in each panel. The Center Stack arrangement provides panel storage at one or both ends of the wall's installed position.



217.522.5553 800.280.5945

4650 Industrial Ave. Springfield, IL 62703 www.kwik-wall.com info@kwik-wall.com