

# VELUX Modular Skylights

Daylight solutions for public and commercial buildings





Front cover: Logistics Company, Laakdal, Belgium. One Step Longlight 117 modules.

# Advanced, innovative and proven

When you've developed a product with potential to change the way rooflights are designed, specified, installed and operated for years to come, you're bound to use bold descriptors, such as the three keywords above. As we've begun to describe just how special our rooflights are, though, it's become abundantly clear that they more than live up to these descriptors.

When VELUX Modular Skylights were first introduced in 2011, they were the first prefabricated rooflights, incorporating high energy performance, thermal stability and great strength in a slim and fully integrated design. Since then, our modular skylight systems have established themselves as the most innovative on the market and are now the proven choice in commercial buildings throughout Europe.



 $Above: A trium\ Longlight\ in\ DSV\ Head quarters,\ Hedehusene,\ Denmark$ 



This is our contribution in terms of pushing the prefabrication of sophisticated building elements forward.

Paul Kalkhoven Senior partner at Fosters + Partners




Atrium Longlight, Wiebengacomplex, Groningen, The Netherlands.






# Index

VELUX Modular Skylights	6
No stan annuagh to declicht ventilation and indeed comfort	8
One-step approach to daylight, ventilation and indoor comfort Unique features for great daylight design	9
Advanced daylight and heat control	10
Several intelligent control options	11
Deveral intelligent control options	
Modularity	12
The module	14
The system	15
The solutions	16
- - - - - - -	18
One size fits all	19
How to measure the modules	20
Size grid	21
Material, colours & design	22
waterial, colours & design	
nterior	24
Exteriors	26
Case studies	28
onglight 5–30°	<b>30</b>
Wall-mounted Longlight 5–45°	33
Northlight 25–90°	34
Ridgelight 25–40°	37
Ridgelight at 5° with Beams	40
Step Longlight 5–30°	42
Atrium Longlight/Ridgelight	43
Performance	48
Glazing and U-values	50
Classifications	54
Certifications	60
Additional products	64
Sun screening – roller blinds	66
Sun screening – external awning blinds	67
Photovoltaic glazing	68
Sun screening – electrochrome glass	69
nfill panel	69
Smoke ventilation and wind deflector	70
nstallation	72
nstallation	74
Support	76
Fechnical drawings, 2D	78
CAD/BIM objects, 3D	<b>79</b>
Sub-construction	80
/ELUX Daylight Visualizer	81
Support and contact	





# A one-step approach to daylight, ventilation and indoor comfort




Somfy Lighthouse, Verrière-Somfy, France

## Daylight solutions for sustainable buildings

Understanding how the indoor climate impacts health and comfort is vital to new building design, as well as, renovation projects. The modular features of our rooflights make it possible to achieve the best product classifications.

# Unique features for great daylight design




German Center for Neurodegenerative Diseases (DZNE), Bonn, Germany

## Quite simple with a curved and slim design

Venting modules are fitted with a fully integrated chain actuator that allows automatic ventilation in the room. The actuator can be connected to an intelligent control system that closes the module automatically

in case of rain or strong winds. In the closed position, there's no visual difference between fixed and venting modules.

# Integrated sun screening to control glare and heat




Siemens Head Office, Ballerup, Denmark

### Advanced daylight and heat control with integrated roller blinds

Specially-designed roller blinds (optional) protect against solar glare and excessive heating. The fully-integrated blinds employ thin wires to hover beneath the

pane, creating the sensation of a free-floating window shade. Blinds are automatic and can be programmed to respond to luminosity and temperature.

# VELUX io-homecontrol® or Open System



ATP Huset, Vordingborg, Denmark

# Choose between several intelligent control options

VELUX io-homecontrol® uses the wall-switch to operate venting modules and blinds. Alternatively the modular skylight system can be controlled with an open system solution, connected to  $\pm$  24 V DC. Options include io-homecontrol® compatible systems and common building automation fieldbus systems.



io-nomecontrol provides advanced and secure radio technology that is easy to install io-homecontrol labelled products communicate with each other, improving comfort country and energy coulding.


www.io-homecontrol.com





Read more about choice of control system in our Technical Handbook or see how the systems are connected in our Electrical Handbook.

Both can be downloaded at: veluxcommercial.com





# The module

### The advantages of a truly prefabricated modular system

Prefabricated modularity offers a great number of advantages, at every step in the process. From planning and design to the moment the roof is sealed off with magnificent skylights. Modularity offers:

- Known performance, classifications and behaviour, easing the specification phase.
- Predictability of time frame and estimation of manpower in the installation phase.
- Security for years to come through support and maintenance.
- Clarity and speed for all implicated stakeholders in the building process.

Modularity is a shortcut to creating sustainable buildings with all the necessary approvals and classifications.

#### Modularity in every single product

All modules are produced offsite at our factory, meaning every single component is rigorously tested and integrated in a controlled environment. Each component is also of the highest premium quality and is built to stand the test of time.

All prefabricated modules are CE-marked in accordance with EN 14351-1, and delivered with customized flashings and integrated insulation.

VELUX Modular Skylights has a reference service life of 30 years in accordance with EN 17213.

For more on performance and classifications, go to page 49.



# The system

## The modules fit perfectly together to create a seamless, watertight system

From order placement to on-site delivery, VELUX Modular Skylights are designed, manufactured and packaged to support a streamlined installation process.

The easy installation process allows you to seal off the roof within days - regardless of the weather - letting you get to work inside  $% \left( 1\right) =\left( 1\right) \left( 1\right) \left$ the building with speed and efficiency.

See more on fast and easy installation on page 72.



# The solutions

The versatile skylight system allows you to create a range of different designs for a variety of commercial buildings, such as shopping malls, offices, schools, cultural buildings, public spaces and healthcare facilities.

## Mono pitched solutions

Longlight 5-30°



# **Dual pitched solutions**

Ridgelight 25-40°



Wall-mounted Longlight 5-45°



Ridgelight at 5° with Beams



Northlight 25-90°





# Step solutions



Step Ridgelight 25°



Step Ridgelight 5-25° on Girder



Step Wall-mounted Longlight 5-25°



# Atrium solutions

Atrium Longlight 5-30°



Atrium Ridgelight 25-40°



Atrium Ridgelight at 5° with Beams



## **Functions**

Modular skylights are available as fixed and venting modules. Due to a hidden chain actuator, fixed and venting skylight modules are visually identical in the closed position. Venting modules are top-hung and exists in comfort and smoke ventilation versions. It is not possible to install two venting modules next to each other.

Smoke venting modules are dual function ventilators and can thus be used for both comfort and smoke ventilation. All smoke ventilation modules sizes are approved for smoke ventilation in accordance with EN 12101-2:2003.



## Fixed skylight module

Code: HFC

### Fire resistant module

Code: HFS



## Motorized comfort venting skylight module

Code: HVC-C Actuator chain stroke up to 260 mm.



### Motorized smoke ventilation skylight module

Code: HVC-A

Actuator chain stroke up to 700 mm, which opens in less than 60 seconds.

# The unique bracket system that makes every single module fit all our solutions

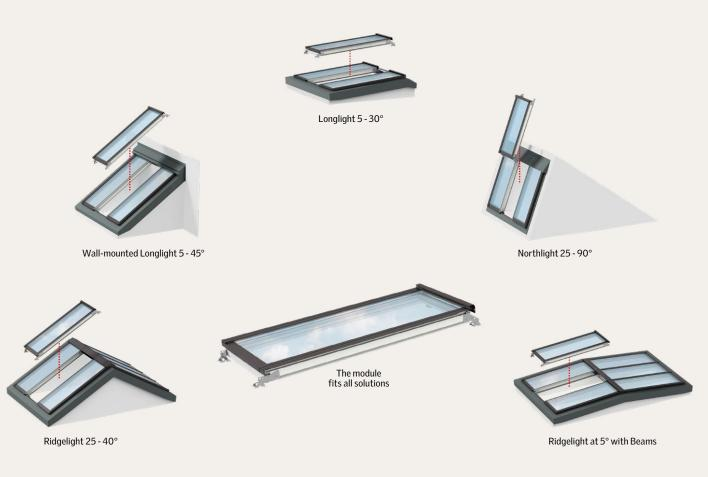
Designing with VELUX Modular Skylights is like a helping hand in your design process. The secret is our patented and unique bracket system – but what does this mean for you? Greater speed, freeing up more time for the fun stuff: designing and creating.

#### For a faster and more value-driven design process

The modularity of our skylights makes your design process much more straightforward. Use our CAD freeware tools with BIM objects. Just drag, drop and multiply – quickly, easily and accurately. Read about VELUX Modular Skylights freeware tools on pages 78-79.



### Download at veluxcommercial.com





Atrium Longlight 5 - 30°

## How to measure the modules

Width and height of the modules are determined by the exterior width and height dimensions of the frame – not the measurements of the cladding, flashing or brackets.









Comfort venting VELUX Modular Skylights meet the requirements of the harmonised standard EN 60335-2-103 (2015). Therefore, comfort venting skylights can be installed within reach, i.e. at installation heights below 2.5 m above floor level (inside) and ground level (outside). We recommend that you observe national regulations and consider if the planned specific use of the building requires additional safety measures that must be applied by the installer/user to prevent serious injury. For more details and information on smoke venting Modular Skylights, please refer to Technical Handbook and the safety guides delivered with each product. If VELUX roller blinds are installed, please observe recommendations.

# Size grid

Standard size Special size, functional limitations may apply

## Fixed modules



	l				
mm	675	750	800	900	1000
009	‡Δ	‡Δ	‡Δ	‡Δ	‡Δ
800	φ	φ	φ	φ	φ
1000	φ	φ	φ	Φ	φ
1200					
1400					
1600					
1800					
2000					
2200					
2400					
2600	*	*	*	*	*
2800	*	*	*	*	*
3000	*	*	*	*	*

# Comfort ventilation



mm	675	750	800	900	1000
009					
800	φ	φ	φ	φ	φ
1000	φ	φ	φ	Φ	Φ
1200					
1400					
1600					
1800					
2000					
2200					
2400					

- ★ Module height above 2400 mm is delivered with an extra strong glazing unit only.
- $\Delta$  No roller blinds available.
- Only open system actuator available.
- † Not available for Ridgelight.
- φ Roller blinds must be pre-mounted or installed by a VELUX technician.

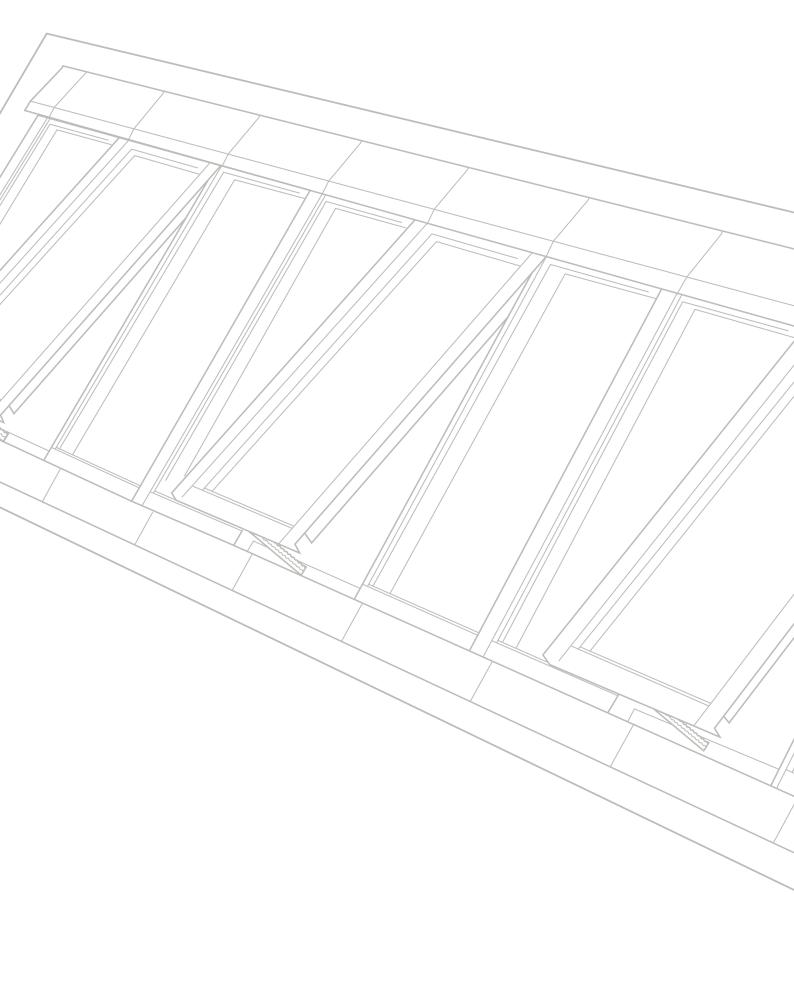
For size specific load capacity, please contact us. If roller blinds are requested for smoke venting modules or fire resistant modules, please refer to local fire authorities for permission. Roller blinds for smoke venting modules or fire resistant modules cannot be pre-mounted.

Wind deflector KCD 0080 is not available for sizes above 2400 mm.

## Smoke ventilation



mm	675	750	800	900	1000
009		'	'		
800	0	0	0	0	0
1000	0	0	0	0	0
1200	0	0	0	0	0
1400	0	0	0	0	0
1600	0	0	0	0	0
1800	0	O	0	0	0
2000	0	O	O	0	0
2200	0	Ο	Ο	0	0
2400	0	Ο	0	0	0





# Interior colour

### Material/colours

#### Standard colours



Frame and Sash White

Material: Pultruded composite (approx. 80% fibreglass and 20% polyurethane) Surface: Waterbased white coating Colour: RAL 9010, gloss 30

### Semi-standard colours (Available at additional cost)



Frame and Sash **Light grey** 

Material: Pultruded composite (approx. 80% fibreglass and 20% polyurethane) Surface: Waterbased light grey coating Colour: RAL 7037, gloss 30



Frame and Sash **Dark grey** 

Material: Pultruded composite (approx. 80% fibreglass and 20% polyurethane) Surface: Waterbased dark grey coating Colour: RAL 7021, gloss 30



Frame and Sash **Black** 

Material: Pultruded composite (approx. 80% fibreglass and 20% polyurethane) Surface: Waterbased black coating Colour: RAL 9005, gloss 30

### **Special colours**




#### **Special colours**

All other colours can be ordered at additional price, though with exception of mother-of-pearl, effect and metallic colours, neon colours, and colours with other substances than pigment.

Contact our sales team for more details.

# Interior design

# Components



A black gasket ensures seamless and tight connection between two modules.



Connection between sash, glazing and outside cladding.



Roller blinds are kept taut and smooth by a strong,  $thin\ wire\ suspension.$ 



Roller blind bottom wheel ensures position of the wire.



The chain in the hidden actuator raises the venting module to provide ventilation for comfort or smoke exhaustion.



The motor for roller blind operation is hidden inside the rod.

# Exterior colour

### Material/colours

#### Standard colours



Cladding Dark grey

Material: Aluminium (1.5 mm) Surface: Scratch resistant powder lacquer Colour: Noir 2100 Sable (Granite 60)



Flashing Grey

Material: Aluminium (1 mm) Surface: PVdf lacquer

Colour: NCS standard colour: S 7500-N (RAL 7043), gloss 30

#### **Semi-standard colours** (Available at additional cost)



#### Cladding White

Material: Aluminium (1.5 mm) Surface: Scratch resistant powder lacquer Colour: AA10F Sable (Granite 01)



#### Flashing White

Material: Aluminium (1 mm) Surface: PVdf lacquer Colour: RAL 9010, gloss 30



#### Cladding Dark grey

Not a semi-standard colour Same as our standard colour cladding



#### Flashing Dark grey

Material: Aluminium (1 mm) Surface: PVdf lacquer Colour: RAL 7021, gloss 30



#### Cladding Light grey

Material: Aluminium (1.5 mm) Surface: Scratch resistant powder lacquer Colour: Gris 400 Sable (Granite 20)



#### Flashing Light grey

Material: Aluminium (1 mm) Surface: PVdf lacquer Colour: RAL 7037, gloss 30



#### Cladding Black

Material: Aluminium (1.5 mm) Surface: Scratch resistant powder lacquer Colour: Noire 900 Sable (Granite 80)



#### Flashing **Black**

Material: Aluminium (1 mm) Surface: PVdf lacquer Colour: RAL 9005, gloss 30

### **Special colours**



#### **Special colours**

All other colours can be ordered at additional price, though with exception of mother-of-pearl, effect and metallic colours, neon colours, and colours with other substances than pigment. Contact our sales team for more details.

# Exterior design

# Components



Assembly of middle and top section cladding. Longlight 5-30°.



Assembly of side and top section cladding. Flashing to the right. Longlight 5-30°.



Cladding and flashing assembly at the front of the rooflight.




Middle section cladding connects two modules.

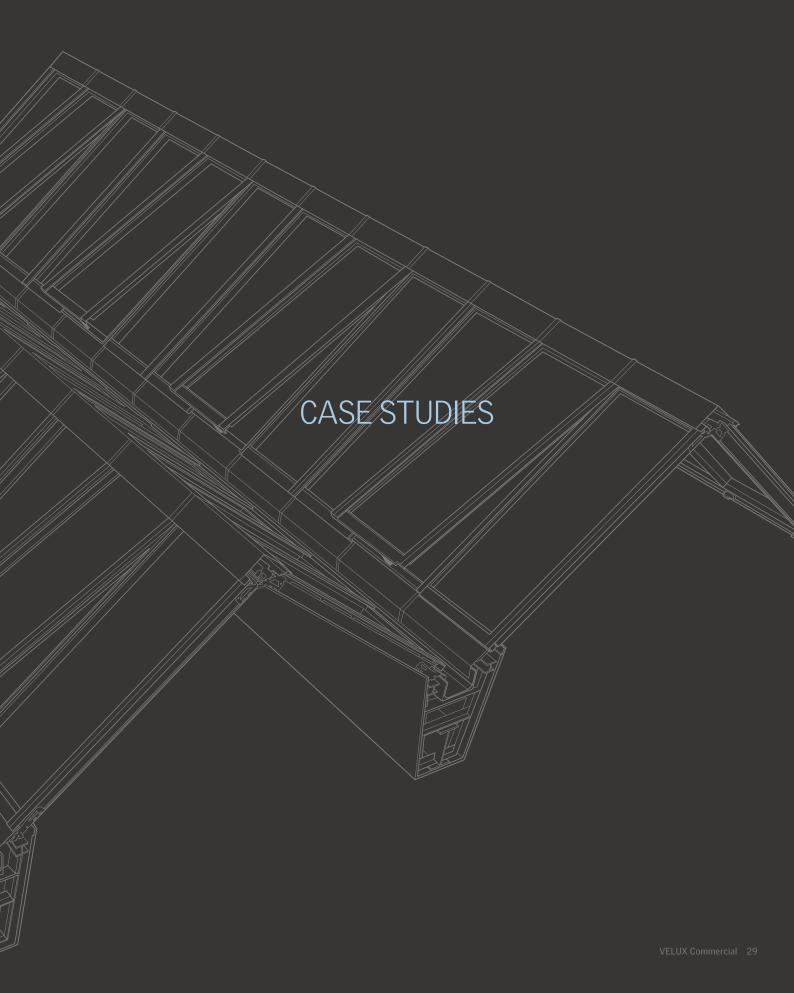


Side view of top covering. Longlight 5-30°.



Side view of top covering. Ridgelight 25-40°.










 $Hal\ C, Multi\ Sports\ Arena, Copenhagen, Denmark.\ Three\ Longlights, 60\ modules.$ 





ASSA ABLOY office, Apeldoorn, The Netherlands. One Longlight, 12 modules.







Green-Building KITA, Kindergarten, Köln, Germany, Three Longlights, 9 modules.

 $Villebon\,2\,Shopping\,Centre,\,Villebon-sur-Yvette,\,France.\,Seven\,rows\,of\,Longlight\,\&\,ten\,rows\,of\,Ridgelight,194\,modules.$ 









 $Church, Erkelenz, Germany.\ Wall-mounted\ Longlight,\ 30\ modules.$ 






 $\label{thm:linear_problem} At elier\ Zimmer list rasse,\ Z\"{u}rich,\ Switzerland.\ Five\ Northlights,\ 100\ modules.$ 






De Utrecht Community, UCo, Utrecht, The Netherlands. Seven Northlights, 210 modules.

 $S\"{a}gb\"{a}cksgymnasiet, Stockholm, Sweden. Four Northlights, 104 \, modules.$ 





Vitsoe HQ, Royal Leamington Spa, United Kingdom. 16 Northlights, 240 modules





 $Siemens\ Head\ Office, Ballerup, Denmark.\ One\ Atrium\ Ridgelight,\ 228\ modules.$ 




Lister Market Shopping Mall, Insel Sylt, Germany. One Ridgelight, 64 modules.

Old Firestation, Architect office, Leverkusen, Germany. One Ridgelight, 22 modules.





 $The \ Houtloods \ (transformation \ of \ old\ railway\ warehouse), \ Tilburg, \ The\ Netherlands. \ One\ Ridgelight, \ 124\ modules.$ 






PS.Speicher, Museum, Einbeck, Germany. Ridgelight at  $5\,^\circ$  with Beams, 50 modules.




Roskilde Cathedral School, Roskilde, Denmark. Two Ridgelight at  $5^{\circ}$  with Beams, 50 modules.




ATP, Vordingborg, Denmark. Ridgelight at  $5\,^\circ$  with Beams, 26 modules.





Logistics Company, Laakdal, Belgium. One Step Longlight 117 modules.








 $\label{thm:condition} Experimentarium, Hellerup, Denmark.\ Two\ Atrium\ Longlights, 159\ modules.$ 

 $\label{lem:condition} \textbf{Gebhard School, Stadt Konstanz, Germany. One A trium Longlight, 28 modules.}$ 





UK Hydrographic Office, Taunton, United Kingdom. One Atrium Longlight, 200 modules.


University of Southern Denmark, Odense, Denmark. Two Atrium Longlights, 367 modules.






Hessenwaldschule, Weiterstadt, Germany. One Atrium Longlight, 84 modules

Genmab, Research Facility of Biotechnology, Utrecht, The Netherlands. One Atrium Longlight, 128 modules.



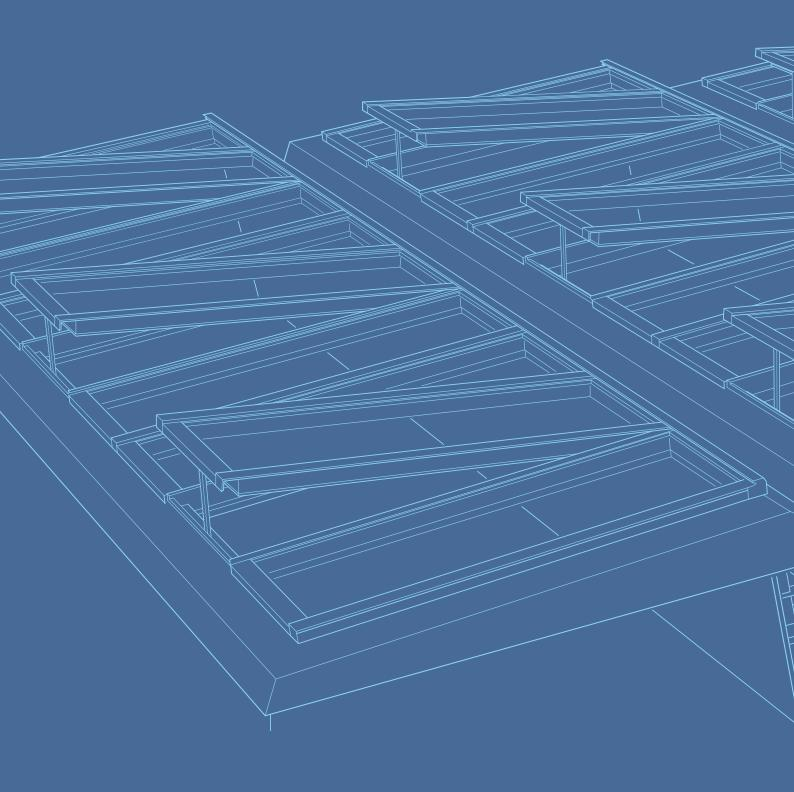


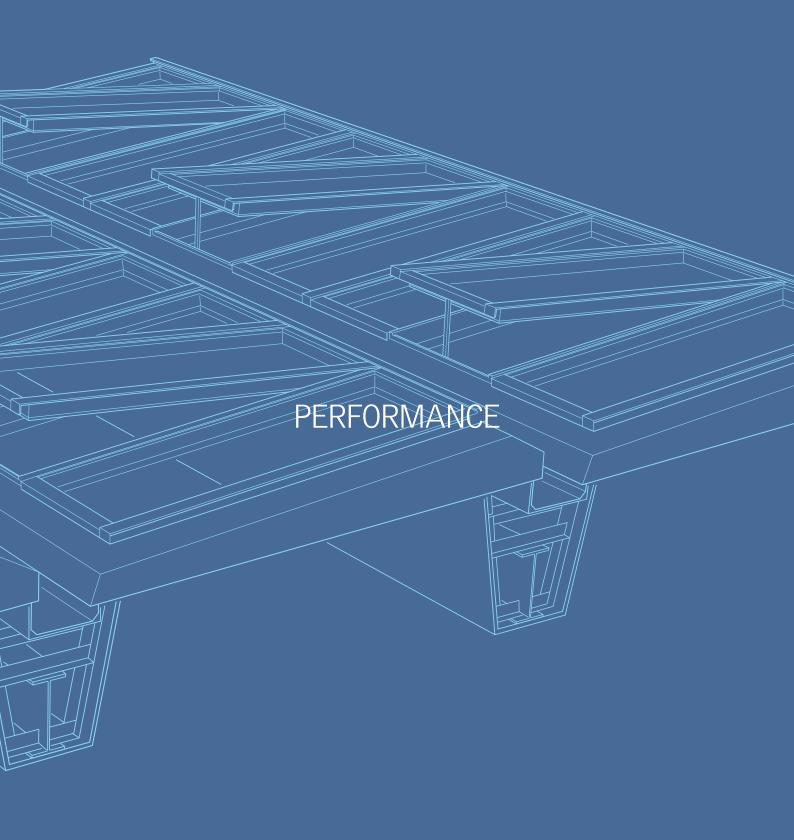
German Center for Neurodegenerative Diseases, DZNE, Bonn, Germany.
One Atrium Longlight, 28 modules &
One Atrium Ridgelight at 5° with Beams, 110 modules.



Utopia Library, Aalst, Belgium. One Atrium Longlight, 64 modules.







# Glazing

# Glazing and U-values

Modular skylights come with low energy double or triple glazing with foil-laminated inner glazing for added safety and three different coating options.

The coatings are optimised to meet the desired levels of solar heat gain, sun protection, light transmittance and colour rendering.



 Thermal transmittance in accordance with EN 14351-1:

Modules with double-glazing:  $U_w = 1.3-1.5 \text{ W/(m}^2\text{K)}$ 



• Thermal transmittance in accordance with EN 14351-1:

Modules with triple glazing (down to):  $U_w = 0.86-1.1 \text{ W/(m}^2\text{K)}$ 



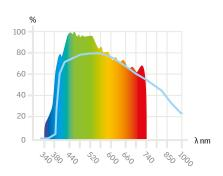
## Glazing unit with advanced sun protection coating

### Glazing with low emissivity coating (LowE)

### Variant 10L

Light transmittance:  $\tau_v$ -value = 80% Solar factor: g-value = 61% Colour rendering index: Ra = 97





Visible daylight All of the above mentioned values are in

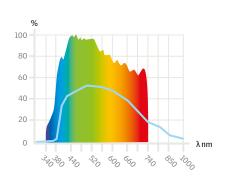
Spectral values (wave length in nm)

### Glazing with light sun protection coating (Sun1)

#### Variant 11L

Light transmittance:  $\tau_v$ -value = 52% Solar factor: g-value = 28% Colour rendering index: Ra = 84



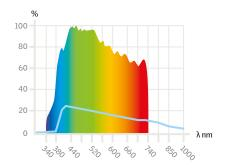


### Glazing with enhanced sun protection coating (Sun2)

#### Variant 12T

Light transmittance:  $\tau_v$ -value = 18% Solar factor: g-value = 17% Colour rendering index: Ra = 92





### **Colour simulation**

accordance with EN 410.

Your choice in coating will affect the amount of penetrating light as well as the natural colouring of the interior.



Glazing with low emissivity coating (LowE)



Glazing with light sun protection coating (Sun1)



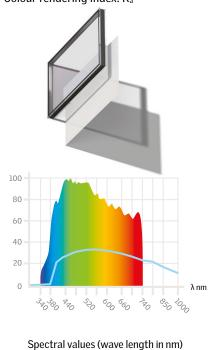
Glazing with advanced sun protection coating (Sun2)

### Glazing unit with low emissivity coating and roller blind RMM

### Glazing with low emissivity coating (LowE) and Roller Blind RMM 8806, White

#### Variant 10L

Light transmittance:  $\tau_{\nu}$ -value = 31% Solar factor: g-value = 36% Colour rendering index:  $R_a$  = -



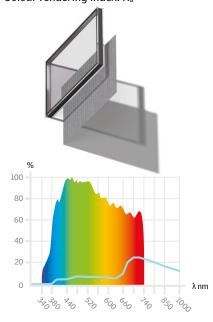
Visible daylight

All of the above mentioned values are in accordance with EN 410.

### Glazing with low emissivity coating (LowE) and Roller Blind RMM 8805, Grey

### Variant 10L

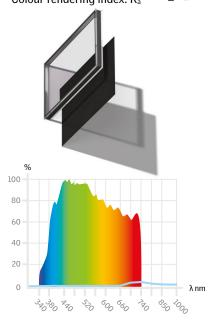
Light transmittance:  $\tau_{\nu}$ -value = 8% Solar factor: g-value = 43% Colour rendering index:  $R_a$  = -



### Glazing with low emissivity coating (LowE) and Roller Blind RMM 8807, Black

#### Variant 10L

Light transmittance:  $\tau_v$ -value = 0% Solar factor: g-value = 37% Colour rendering index:  $R_a$  = -




### **Colour simulation**

Depending on the choice of roller blinds, the penetrating light will be affected together with the natural colouring of the interior. The blinds protect against heat and glare and help to control the amount of light in the room.




Glazing with low emissivity coating (LowE) – No sunscreening



Glazing with low emissivity coating and Roller Blind RMM 8805, Grey



Glazing with low emissivity coating and Roller Blind RMM 8806, White



Glazing with low emissivity coating and Roller Blind RMM 8807, Black

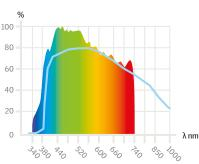
## Glazing unit with opal or fritted surface

### Glazing with low emissivity coating (LowE)

#### Variant 10L

Light transmittance:  $\tau_v$ -value = 80% Solar factor: g-value = 61% = 97 Colour rendering index: Ra





Spectral values (wave length in nm)

Visible daylight

accordance with EN 410.

All of the above mentioned values are in

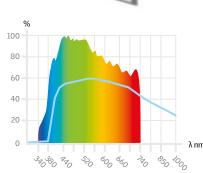
\* Glazing with opal or fritted surface are semistandard variants. The above values (with opal or fritted surface) are based on examples and depend on covering degree and pattern.

### Glazing with low emissivity coating (LowE) and opal surface\*

### Variant 10L + opal

Light transmittance:  $\tau_v$ -value = 58% Solar factor: g-value = 58% Colour rendering index: Ra




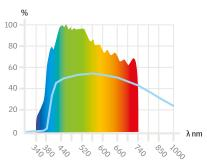



### Glazing with low emissivity coating (LowE) and fritted surface\*

#### Variant 10L + fritted

Light transmittance:  $\tau_v$ -value = 80% Solar factor: g-value = 61% Colour rendering index: Ra







Fritted pattern: DG 10 covering 20% Colour: White RAL 9010/9016

### **Colour simulation**

Opal and fritted glazing variants lower contrast, bringing about more pleasant work environments, reducing heat intake and preserving luminance.

Note: Opal glazing preserves colour and luminance, while removing contrasts, creating the perfect lighting for schools and offices.



Glazing with low emissivity coating (LowE)



Glazing with coating (LowE) with opal glazing




Glazing with coating (LowE) with fritted glazing

# Classifications

Because our products are prefabricated, we're able to test them extensively against all conceivable hazards and stressful events. Tests are carried out for all obligatory, mandated properties listed in harmonised product standards for windows and doors and as well for Natural Heat and Smoke Exhaust ventilators in a controlled environ-

ment. Further, we can test products for other commonly-used parameters our customers may require.

All products are manufactured, assembled and delivered from the same heavily-controlled production line, leading to components with identical properties.



### Watertightness

**Classification: EN 12208** 

### **VELUX Modular Skylights: E1200**

No water penetration up to 1200 Pa. 1200 Pa equals 155 Km/h (43 m/s). (Hurricane = 32 m/s).



### Resistance to wind load

**Classification: EN 12210** 

### VELUX Modular Skylights: Class C5 1)

Frontal deflection measured at 2000 Pa is less than L/300. (L = span length).
Safety test at 3000 Pa is passed.



### Air permeability

**Classification: EN 12207** 

### **VELUX Modular Skylights: Class 4**

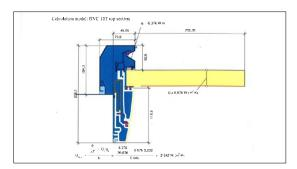
Highest air permeability classification Draught measured to less than 2.6 m³/hm through joints at peak pressure of 600 Pa.



# Strength

#### Ultimate strength under control

The ultimate strength is extensively tested for different installation and load scenarios in full scale and enable us to give indication to the anticipated strength of the entire skylight.



### **Energy**

### Value: EN 14351-1

Thermal transmittance of the entire window

Double glazing Triple glazing	Coating	Insulating Glass Unit	Pane	Area > 2.3 m <sup>2</sup>	Area ≤ 2.3 m²
		IGU	Ug	Uw	Uw
		code	W/m²K	W/m²K	W/m²K
DG	LowE	10L	1.1	1.4	1.4
TG	LowE	16L	0.6	0.89	0.98

1) For sizes up to 2400 mm height, except HVC 090220, HVC 090240, HVC 100220 and HVC 100240 with glazing variants 10L and 11L, and 11L, are the control of the control ofwhich have Class C4. For skylight height > 2400 mm: NPD.



# **External fire performance**

Classification: EN 13501-5 + A1

### **VELUX Modular Skylights**

**B**<sub>ROOF</sub> (t1): No penetration or burning droplets.

 $B_{ROOF}$  (t4): No penetration of roof system within one hour.



### Reaction to fire

Classification: EN 13501-1 + A1

VELUX Modular Skylights: Class B, s1-d0 or d2 depending on the choice of glazing unit

Slow development of fire and moderate heat and smoke release.



### Resistance to fire

Classification: EN 13501-2 + A1

Fixed fire resistant module (HFS): REI30



### **Electromagnetic compatibility (EMC)**

All electrical components are rigorously tested and comply with relevant EMC standards.

Ability to contain the fire in the compartment for minimum 30 minutes or more.



# Safety at work

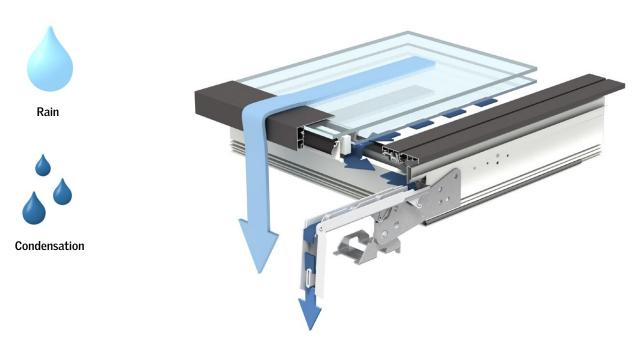
### Fall-through protection

- Falling Through Safety Certificate in accordance with DIN 18008-6
- · NARM ACR fragile roofing assembly Class A
- CWCT TN 66/67 Class 2

# Watertightness

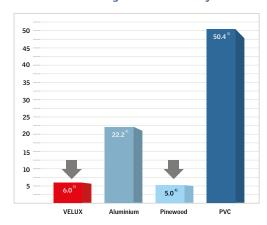
The module is fitted with a step pane to ensure water is lead safely off the unit and onto the roof surface. Likewise, interior condensa-

tion is drained from the construction via a channel system that distributes surplus water to the roof.



### Linear expansion coefficient - (10<sup>-6</sup> m/m K)

### Low score means high thermal stability



Traditional skylight materials fluctuate in form due to thermal changes, causing damage to gaskets and an increased risk of water ingress. Since the modular skylight composite contains 80% fibreglass, the profile properties are quite equal to those of the glazing unit. The similarity minimizes the risk of opposing movements in the construction, ensuring tightness of joints and a longer life expectancy of the application.


### **Full installation test**



Installation and module watertightness is tested in a wind tunnel with wind speeds up to 37 m/s (hurricane force). The test uses a full installation with modules and flashing.

# **Airtightness**

Modules are connected with a two-level gasket system that protects against air ingress due to excessive wind loads. The cladding, which is attached on top of the connected modules, contains several pressure compensation channels that reduce the load on gaskets and joints. The modules have obtained the highest classification for air permeability.



### Air permability




A two-level system with gaskets in the top and bottom ensures a very tight and durable connection between the two module profiles.

## Strength

The modular profiles are made of an extremely tough composite material. The strength stems from a highly specialized pultrusion process, which creates a rare combination of high flexural strength

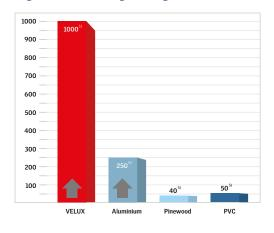
and unparalleled resistance to breakage. The unique mix makes the composite a safe and durable element as well as a strong measure against aesthetically unappealing deformation.





### Flexural strength - (N/mm²)

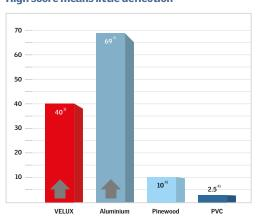
### **High score means high strength** (resistance to breakage)



Compared to traditional skylight materials, the exceptional strength of the pultruded composite material allows longer and slimmer frame and sash profiles to be produced. As a result, large skylights with slim profiles become an option, which can lead to better aesthetic solutions.

#### Flexural Modulus (E-Modulus) - (GPa)

### High score means little deflection



The high rigidity of the pultruded composite material makes the frame and sash extremely stiff. The rigid properties ensure reliable performance with very little deflection of the profiles and more durable aesthetics.


### Modular skylights composite



- В
- A To start the pultrusion process, strands of fibreglass are pulled from a fibre creel. The strands are pulled through a matrix that bundles the fibreglass to match the final geometric design.
- B Following the matrix, strands enter a heated mould where fibreglass is mixed with polyurethane under high pressure. The resulting profile consists of 80% fibreglass and 20% polyurethane. Throughout the process, profiles are regularly tested for dimensional inaccuracies.

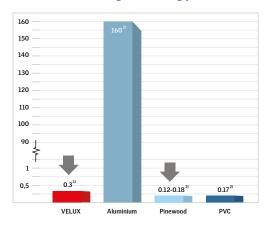
# Energy

Very low thermal conductivity and an array of low-energy glazing options make the total modular solution exceptionally energy efficient. The system offers double or triple layer glazing in combination with three different coatings. The different combinations allow you to specify the product precisely according to your demands, whether you prefer heat control or protection against cold weather.



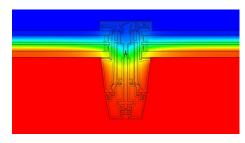
### Thermal conductivity - (W/mk)

### Low score means high insulating performance



The special composite possesses extremely low-conductive properties that surpass traditional profile materials - a measure for high insulating performance.

### Thermal insulation



Thermal tests reveal the profile's ability to prevent cold bridging.



Low-energy glazing in combination with low-conductive profiles create an effective shield against all kinds of cold weather.

# Certifications

# Holistic approach to sustainability and certified buildings

Certifications achieve two purposes. The first is to ensure a healthy indoor climate for the people working, living and occupying a particular building. The second is to be able to monitor the building, continuously securing that conditions and climate are in compliance with required standards – now and into the future.

The different rating schemes that exist today vary widely in terms of overall scope, performance metrics and priorities in building

life cycle, yet they all share the ambition to create healthy and sustainable buildings.

VELUX Modular Skylights pursues the same holistic strategy, seeking to optimise energy efficiency, minimise environmental impact and ensure a healthy indoor climate.




University of Southern Denmark, Odense, Denmark



Hessenwaldschule, Weiterstadt, Germany

DSV Headquarters, Hedehusene, Denmark



# Certifications

# Our contribution to excellent indoor climate

Sustainable building certifications are tools we can use to measure and document sustainability, as well as, support integrated design and interdisciplinary collaboration. Certifications help shift the industry and drive innovation by formalising design and performance criteria so that what was once innovative becomes the norm.

The process of evolving certification tools forces stakeholders to raise green building standards in response to new factors such as the Paris Agreement. Certification systems have been extremely successful in raising awareness of sustainability in the building industry. Our next focus should be on real building behaviour and the impact on global warming.

The following is a wide range of certified buildings in which VELUX Modular Skylights contributed to the excellent indoor climate, helping them achieve outstanding ratings and classifications.

# **BREEAM**

\*\*\*\*

EXCELLENT



Energy Transition Company, The Netherlands, BREEAM Excellent





Siemens Head Office, Denmark, LEED Gold








Green Solution House, Denmark, DGNB and Active House

### **RRFFAM®**

\*\*\*

EXCELLENT



Genmab, Research Facility of Biotechnology, Utrecht, The Netherlands, BREEAM Excellent

### RRFF AM'

\*\*\*\*

EXCELLENT



Trumpington College, United Kingdom, BREEAM Excellent

### BRFFAM°

\*\*\*\*

EXCELLENT



Utopia Library, Aalst, Belgium, BREEAM Excellent

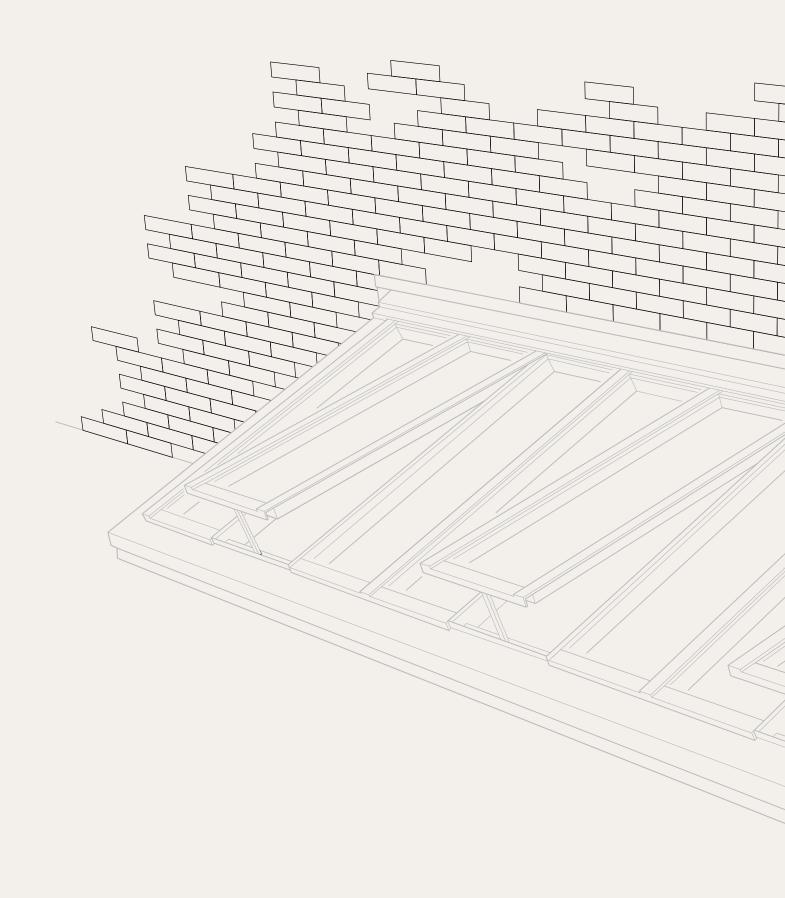
### **RRFFAM**

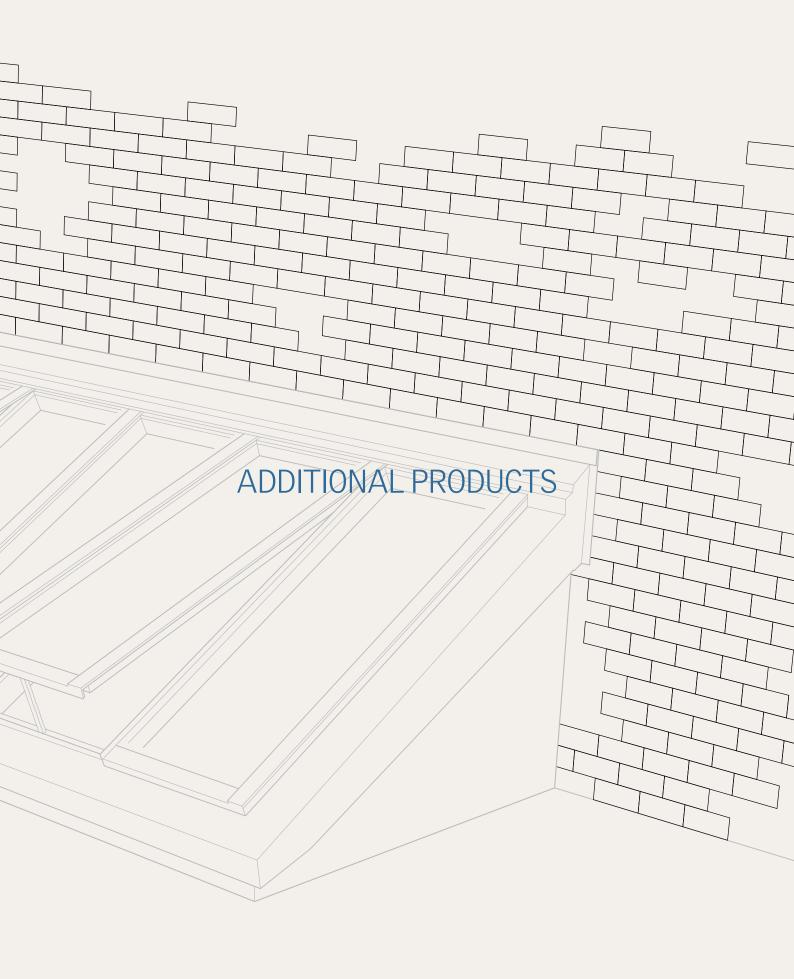
\*\*\*\*

OUTSTANDING



Geelen Counterflow, The Netherlands, BREEAM Outstanding





## Sun screening – roller blinds

The integrated roller blinds fit perfectly into the window opening, creating a seamless connection between sash and cloth. To support fast and safe installation of the blinds, it is possible to order roller blinds pre-mounted from the factory.







The blind cloth of VELUX roller blinds is pulled on two tension steel wires on pulley wheels, which are accessible when the roller blinds are installed in skylights within reach. Therefore, they can cause serious injury, if a person gets in contact with them during the electrical operation of the blind. VELUX roller blinds have a recommended minimum installation height of 2.5 m above floor level (inside) and ground level (outside). In case of installation below that level, safety measures must be applied by the installer/user to prevent serious injury. No instruction or measure can eliminate the inherent hazards resulting from installation heights below 2.5 m.

# Sun screening - external awning blinds

### Maintain a pleasant thermal indoor environment

The Topfix® VMS external awning blind by Renson protects the interior from excessive solar heating. The product is optimised

for VELUX Modular Skylights and compatible with both fixed and venting modules. Topfix® VMS awnings operate on mounting feet that fit perfectly onto the external surface of the modular profiles.







Topfix® VMS external awning blind supplied by: Renson







### Photovoltaic glazing





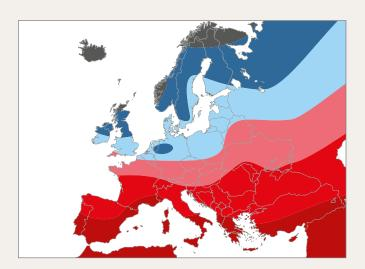
Green Solution House, Hotel and Conference Centre, Bornholm, Denmark.

Modular skylights are available with two different types of integrated monocrystalline photovoltaics:

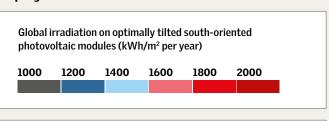
- 1) The first type consists of a semi-transparent pane with one half covered in evenly distributed black squared photovoltaics, sized approx.  $15 \times 15$  cm. The semi-transparent module converts solar radiation to electricity with up to 8% efficiency.
- **2)** The second type is opaque and fully covered with photovoltaics without any transparency. The opaque module converts solar radiation to electricity with up to 13% efficiency.

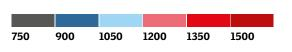
Integrated photovoltaics are available in standard module widths from 800-1000 mm and heights from 1200-2400 mm (fixed and venting).

In order to achieve maximum output from photovoltaic modules, we recommend a solution, which is tilted towards equator and located in a shadow-free environment. As a rule of thumb, the installation should be pitched at an angle that equals the latitude minus  $10\,\%$ .




### Map legend:






Solar electricity generated by 1000 Wp PV-system with optimally tilted modules and performance ratio 0.75 (kWh/1000 Wp PV per year)


## Sun screening - electrochrome glass



Glazing with electrochrome glass in clear state. Visible light transmission 57%



Glazing with electrochrome glass in intermediate state. Visible light transmission 15%



Glazing with electrochrome glass in fully tinted state. Visible light transmission 1%

VELUX Modular Skylights are available with electrochromic panes. The electrochromic pane is an insulated glazing unit with electronic, tintable coating. The coating can be darkened on demand by applying a low voltage of electricity. The dynamic changing in tint provides exceptional control of daylight, glare and energy use without blinds or shades.

An easy-to-use control system allows anyone to operate the electrochromic panes with wall switches, a mobile app or with a building management system. A combination of the three is also possible.

# Infill panel



Infill panel covering a wall inside a building



VELUX Modular Skylights are available with infill panels to accommodate structures, such as a ventilation shaft or an existing wall construction. Infill panels can also be used on the south-facing side of a Ridgelight to imitate a shed roof structure.

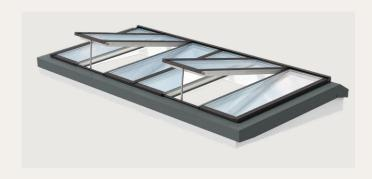
# Smoke ventilation and wind deflector



### Smoke ventilation

Smoke venting skylight modules provide smoke ventilation in accordance with EN 12101-2.

VELUX Modular Skylights offer smoke venting modules that come with optional wind deflectors. The modules and deflectors are designed to reduce smoke accumulation inside the building in case of fire. Our smoke venting skylight modules has a actuator chain stroke length up to 700 mm, which opens in less than 60 seconds. Smoke venting modules are only available with an Open System actuator. If you're interested in roller blinds for your smoke venting modules, please refer to local fire authorities for permission.





### Wind deflectors

VELUX Modular Skylights offer wind deflectors to ensure optimum smoke ventilation. The wind deflectors are designed to minimise the risk of air intake and let the smoke escape even when the wind conditions are unfavourable.

You can choose between two different wind deflectors. One that covers only one smoke venting module or one covering three modules, i.e. one smoke venting module in the middle, flanked by fixed modules on each side.


### A deflector solution for a stand-alone smoke venting module

Wind deflector KCD 0040



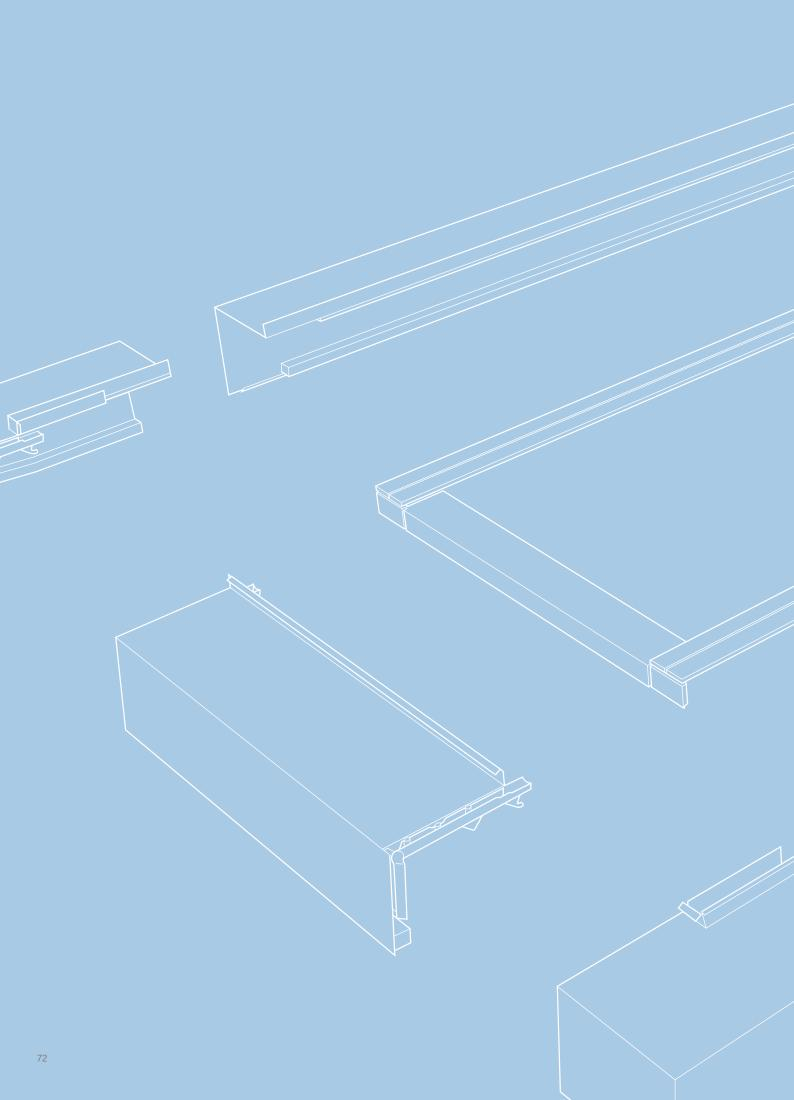
### A shield off solution for larger configurations

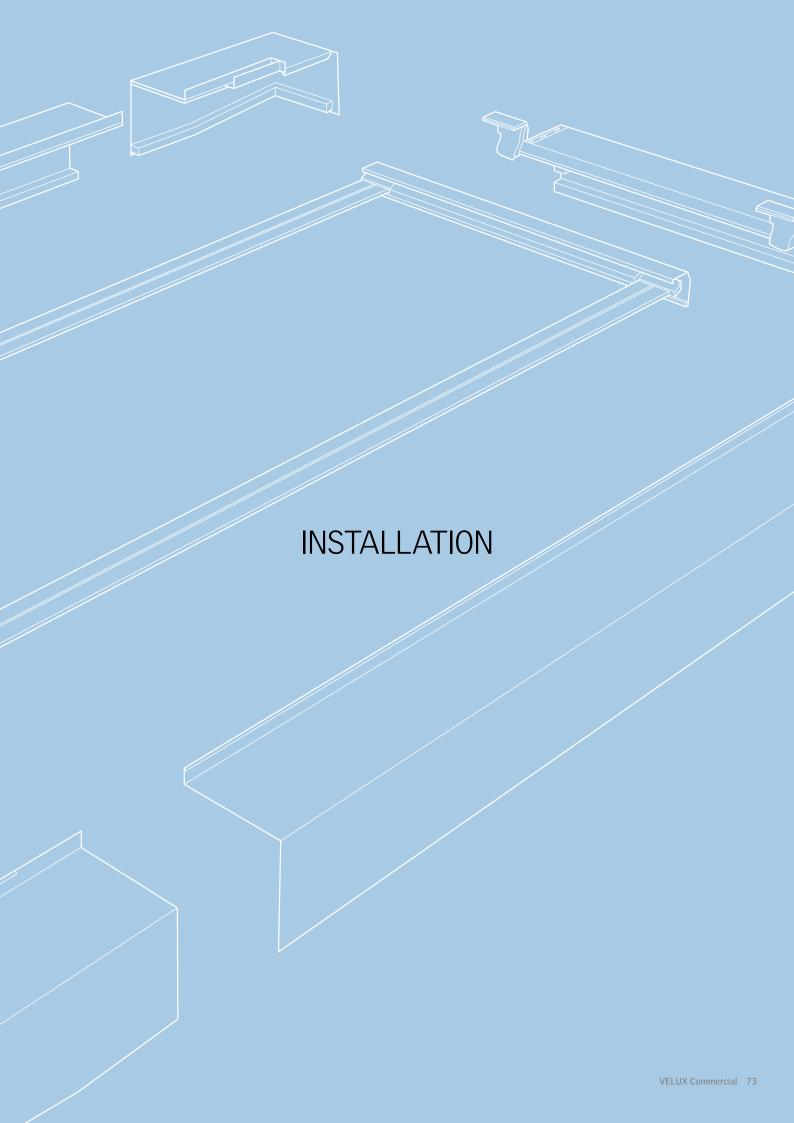
Wind deflector KCD 0080





From the inside, the wind deflector KCD 0080 is hardly visible.





## **Designed for easy installation**

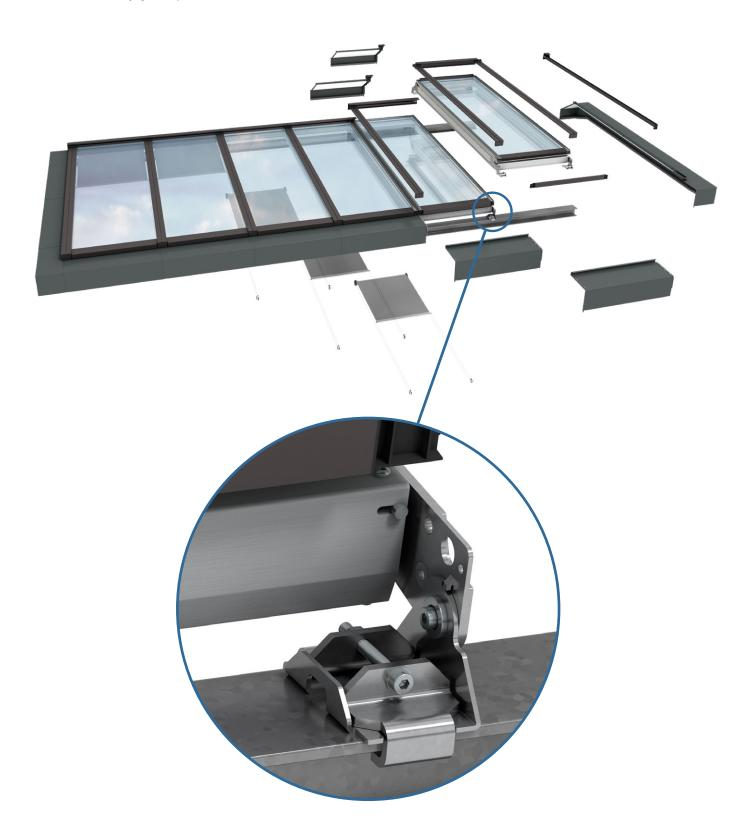
All components are designed in accordance with the overall system. In our controlled facilities, we monitor all aspects of production to ensure a perfect fit and assembly. A unique bracket system with a simple clamp design guarantees a predictable installation process, which makes it possible to fit an entire module within minutes.

#### Easy installation process

VELUX Modular Skylights require an accurate fixed-dimension sub-

structure. Likewise, the strength of the sub-construction needs to be calculated from project to project, based on the building design and application size.

Thus, the sub-construction is not part of the prefabricated modular system. The VELUX Group does not take responsibility for the sub-construction. See page 80 for further information.



### The fastest installation system



Shielding a building means protecting it against the dangers of weather, as well as, allowing work to commence inside the building. This makes speed a pivotal demand. Modular skylights support the fastest imaginable installation process, starting from delivery on the construction site to fastening the final screw.

On arrival, all items are marked with numbers and letters that clearly show the order in which the various components should be installed. Modules are hoisted directly from the pallets onto the prepared sub-construction and fastened within minutes. Final flashing and cladding is applied with prefabricated components, built to fit.



It probably takes about 2 to 3 times longer with a traditional installation.

> John Wulff Tømrerfirmaet John Wulff A/S (Installer on Siemens Head Office, Denmark and DSV Headquarters, Denmark)



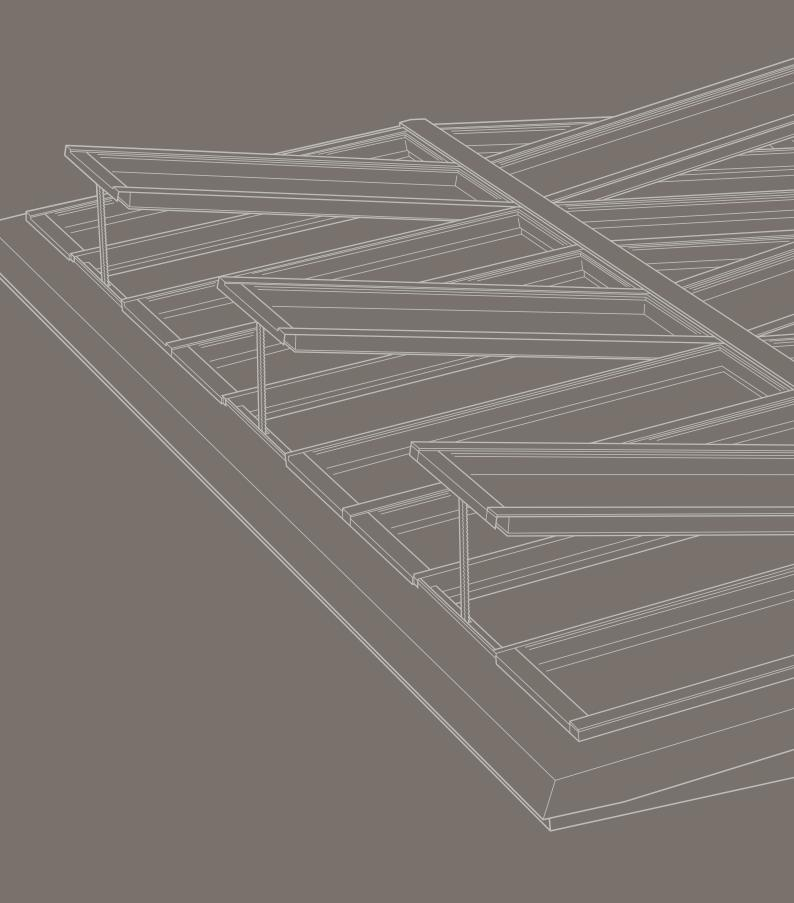
#### **Brackets and clamps**

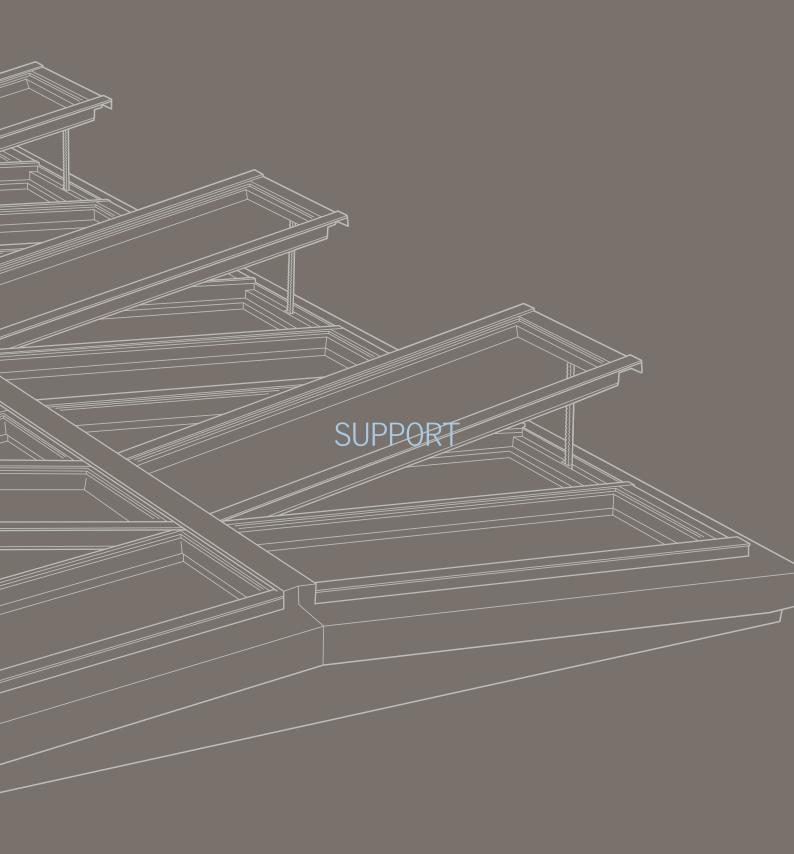
The galvanized steel bracket and clamp system makes the fastening of the module quick, easy and hassle-free.



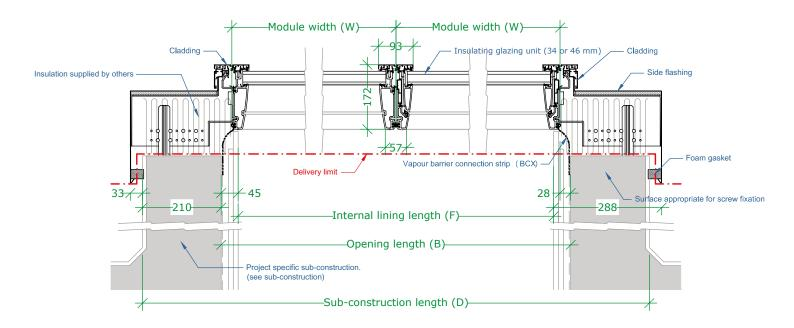
#### Top bracket for Ridgelight

The top bracket for Ridgelight 25-40° secures the opposing modules in the ridge to create a self-supporting construction.





# Technical drawings, 2D



### Download detailed 2D illustrations and technical drawings

Precise and detailed AutoCAD material can be downloaded for immediate use, directly from our website. The drawings contain all relevant descriptions and measurements.



## CAD/BIM objects, 3D drawing tools



### Use drag and drop objects

VELUX CAD/BIM objects are available for use with the most popular modelling programs. Furthermore, all 3D objects are compatible with Autodesk AutoCAD, Trimble

SketchUp and 3D Studio/3DS. The object families are built in accordance with buildingSMART, including: COBIE, CCS and Omni class.







Objects can be downloaded from BIMobject and from the VELUX website.



Go to the specification section of veluxcommercial.com

>

### **Sub-construction**



To support an easy installation process, the sub-construction needs to accommodate the very specific system installation. Modular skylights require an accurate fixed-dimension substructure. Likewise, the strength of the sub-construction needs to be calculated from project to project, based on the building design and application size.

Thus, the sub-construction is not part of the prefabricated modular system.

Download our guide on sub-construction.

Download at veluxcommercial.com

>



Read all about sub-constructions in the guides at: veluxcommercial.com


### **VELUX Daylight Visualizer**


#### A professional tool for projects of all sizes

VELUX Daylight Visualizer is a professional simulation tool that offers precise and visually convincing daylight analysis of any given rooflight installation. The tool permits you to accurately simulate and quantify daylight levels in the interiors, develop before and after scenarios and create extensive data reports for project review. All projects can be imported or exported at will for further processing.

Comprehensive daylight planning is a prerequisite to achieving optimal daylight conditions in commercial buildings. Proper daylight management will always be an asset. For example, by replacing artificial light, you'll save electricity and by providing free solar heating, you'll save on conventional energy consumption.







### Design your own grand ideas - Create a magnificent skylight

Ready to know if your ideas can become a reality? Let us calculate your possibilities and give a price estimate for your chosen solution. Contact your local VELUX sales office for more details.



Sub-construction quality assurance (QA) document and specification documents

### **Design phase**



### Consultancy

To help you get started, we offer expert guidance even before your project gets approved.

#### Technical documentation

All technical documents are available for download on our websites.

#### Specification

Our experienced building consultants stand ready to help you specify your projects.

## Installation phase



### On-site support

Once your project is underway, we will help you track your progress and offer on-site consulting on projects and critical issues.



#### Instruction

To ensure high safety and efficiency on the construction site, we offer various forms of training for all installers involved. The training can take place directly on the construction site, where your project is being performed.

### **Daily operation**





#### After sale

A number of tools and accessories are available to help optimise your solution, if or when the requirements evolve.

#### User guidance

To maximise performance output, we are there to guide you on the different components of the solutions and we offer training.

#### Product service

Should the system, for some reason, require professional service, our team of VELUX service technicians will do all they can to solve the problem to everyone's satisfaction.

#### Guarantee



Our modular skylights and flashings are supported by a 10-year guarantee. Blinds, actuators and other electrical components that are a part of the modular system come with a 3-year guarantee. The guarantee is

subject to correct installation and usage.

Guarantee conditions can be found at: veluxcommercial.com

#### Contact



Our aim is to provide all the tools and answers to make your project as simple and trouble-free as possible. Thus, we offer a wide range of expert support and

consulting from before the project starts to well after its completion. To get in touch, please contact us here:

**VELUX Group** 

Ådalsvej 99, 2970 Hørsholm, Denmark veluxcommercial.com Address:

Web:

VELUX Group VELUX Commercial Ådalsvej 99 2970 Hørsholm Denmark

Web: veluxcommercial.com
Blog: commercial.velux.com/blog

