



### cisco


# Designing the office for the Hybrid World

Spanning 59,000 square feet (5,481 square meters) in the heart of midtown Manhattan, Cisco's New York City Talent and Collaboration Center is designed specifically for the realities of hybrid work. Over 70% of the usable square footage is dedicated to collaboration, including over 90 video-enabled spaces specifically designed for collaboration, learning, and socializing.

Built on a Power over Ethernet (PoE) foundation, 100% of the lighting, shading, and environmental controls are connected to the network, allowing us to achieve new levels of manageability, breakthroughs in health and wellness, as well as contributing to Cisco's corporate goal of reaching net zero across all Scope 1, Scope 2, and Scope 3 emissions by 2040.

Most importantly, when combined with other technology elements, such as Cisco Catalyst networking solutions, Cisco collaboration devices, Meraki Cameras, and Cisco Smart Workspaces, the NYC Talent and Collaboration Center is a digital real estate platform that continues to delight employees and visitors alike.

Key Design & Implementation Partners	3
Enabling Technology	4
Floor Plan	11
Hot Desk	12
Quiet Room (1 and 2 Person)	14
Traditional Huddle Room	17
Casual Huddle Room	20
Brainstorming Huddle Room	23
Small Collaboration Room	26
Medium Collaboration Room - Dual Display	29
Medium Collaboration Room - Single Display	32
Medium Collaboration Room - Video Centric	35
Medium Brainstorming Room	38
Large Collaboration Room	41
Innovation Suite	44
Training Room	47
Resources	50



### Key Design & Implementation Partners

ıı|ıı|ıı CISCO





Owners Representative and Project Management



Collaboration Design & Implementation Services



Architectural Design Services



Smart Building Design & Implementation Services



Construction Management



Interiors and Furnishings

**Smart Building Components** 

ıı|ıı|ıı CISCO







Low Voltage 90W PoE Lighting (employee zone), air quality / CO2, Temp, Humidity, VOC



- ö - Mecho

Intelligent automated shading platform





Intelligent PoE VAV controls for individual collaboration rooms





Individual heat pumps in customer zone meeting rooms, providing customized climate control and thermal comfort





Luminaries

**Smart Cameras** 

ıllıılıı CISCO PAGE 5 / 50


High-definition Indoor Security Cameras

Providing local storage of video and advanced object detection to support people counting.





Cisco Meraki MV12 Compact Dome Camera






Cisco Meraki MV32 360° Birdseye Camera

### Cisco Smart Workspaces

Workplace visualization tool, leveraging data sources across all technology platforms to help employees make better decisions within the work environment.







Overall floor occupancy from smart cameras at points of entry/exit

Indoor air quality from wired sensors in lighting platform, Cisco collaboration devices in collaboration spaces/individual spaces




Desk occupancy from
Cisco Desk Series devices
located at hotdesks

Collaboration space availability using presence and people counting data from Cisco collaboration devices

### **Networking Elements**







The Cisco Catalyst 9400 Switch provides connectivity for IT elements (video devices, wireless APs, IP Phones, smart cameras, etc.).

The Cisco Catalyst 90 watt UPOE+ 9300 stackable switching platforms is used to connect and power OT/smart building components (lighting, shading, thermostats, sensors, etc.).



The Cisco Catalyst
6E-compliant Wireless
Access Points (APs) provide
secure network connectivity
for employees and guests.

Built-in temperature, humidity, and air quality (VoC) sensors provide additional data on environmental performance.



Cisco Catalyst 9300 Switch



Cisco Catalyst 9400 Switch

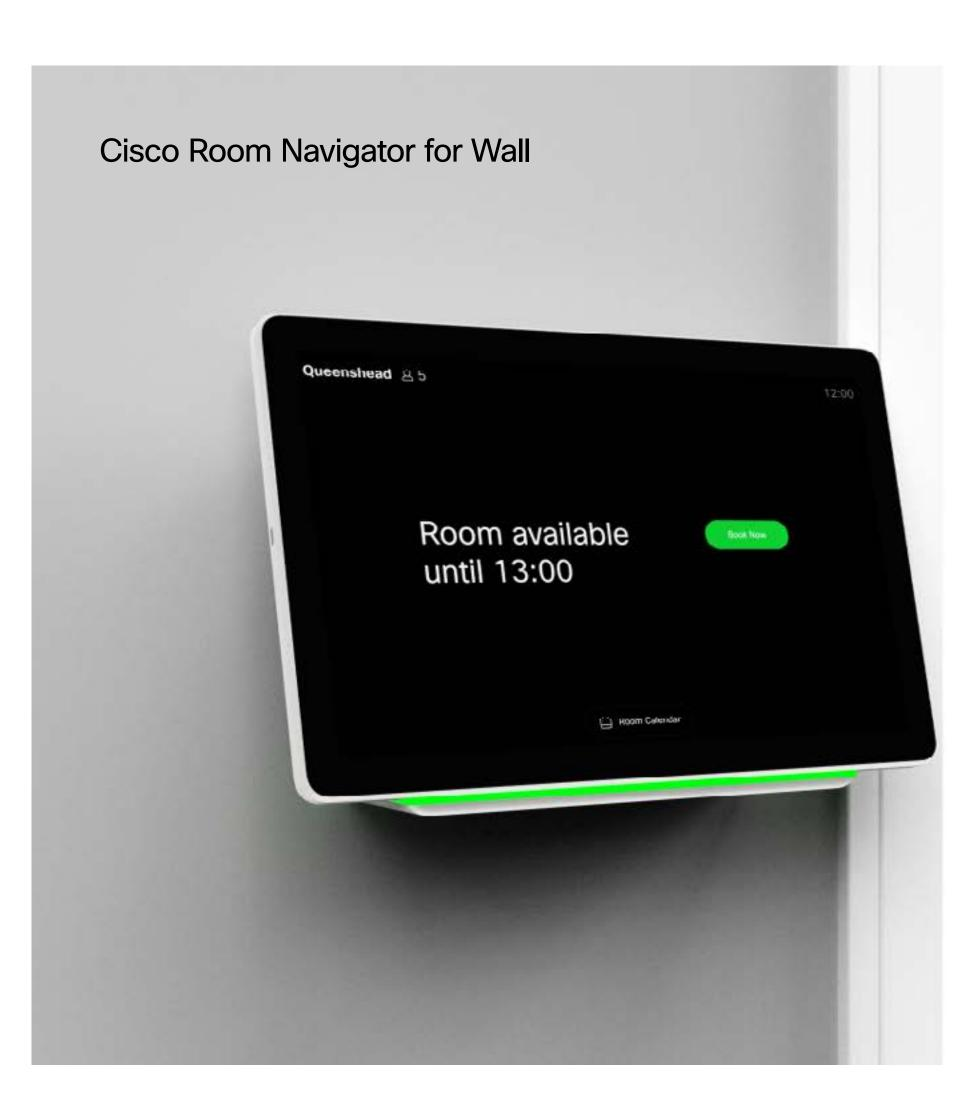


Cisco Catalyst 9166 Access Point

Room Signage







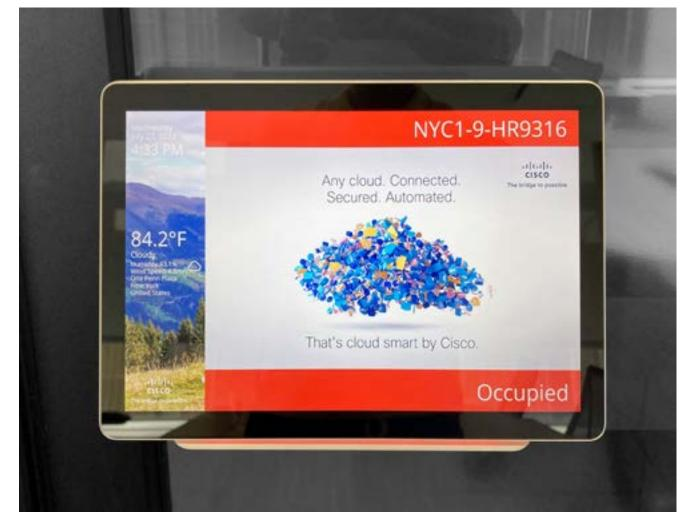
#### **Bookable Rooms**

Cisco Room Navigator for Wall – through its integration with O365, Exchange and Google Calendar – enables seamless room booking, calendar view, meeting information, and meeting extension with a few taps on the touch screen.

#### Adhoc Rooms

The Cisco Room Navigator for Wall uses an in-house developed web app to change the display and LED light based on occupancy, green available, and red for occupied.

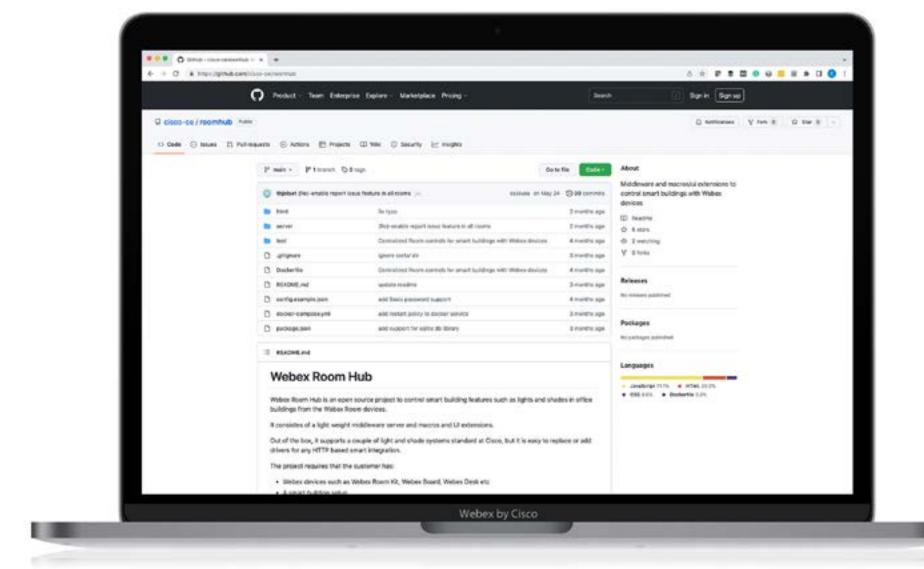




### **Building System Integration**

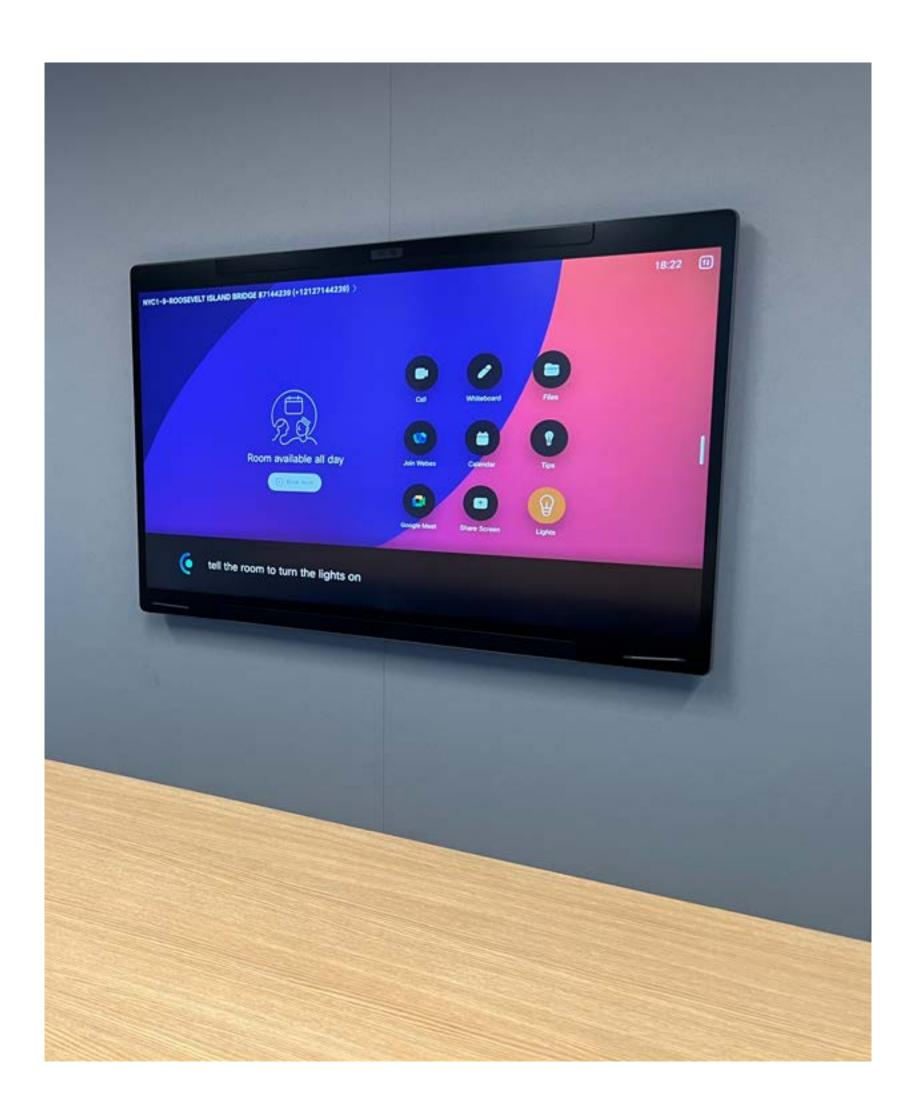
Leveraging the open APIs available from the smart building systems and the UI Extension feature within the Cisco collaboration devices, custom buttons are available on the Cisco Board Pros, Cisco Desk/Desk Pros, and the Cisco Room Navigator for Table to control lights and shades in the collaboration spaces.

These capabilities are also available via voice command in selected rooms using Webex Assistant ("Hey, Webex, tell the room to lower the shades"). The integrations leverage the openness of the smart building APIs and the Cisco collaboration devices and do not require using any third-party control systems (Crestron, AMX, etc.). They are now available on GitHub for download and use.










### Digital Signage

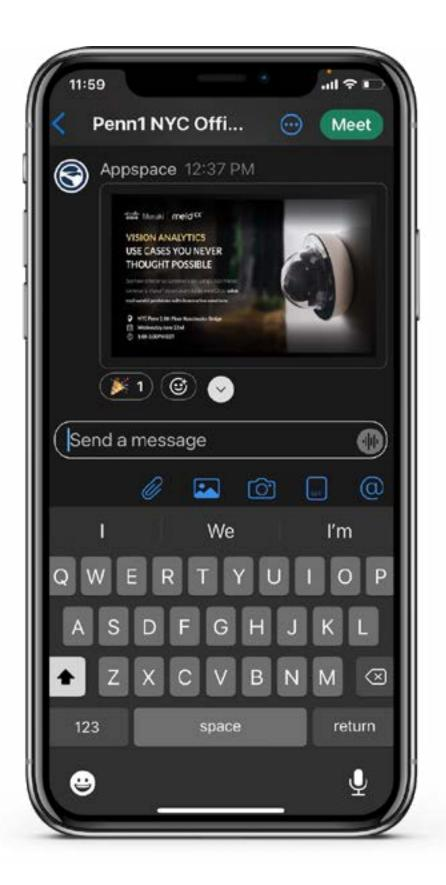






Appspace Digital Signage on LG 55" Display

Simultaneous display of local office signage within the Webex app, via Appspace bot.



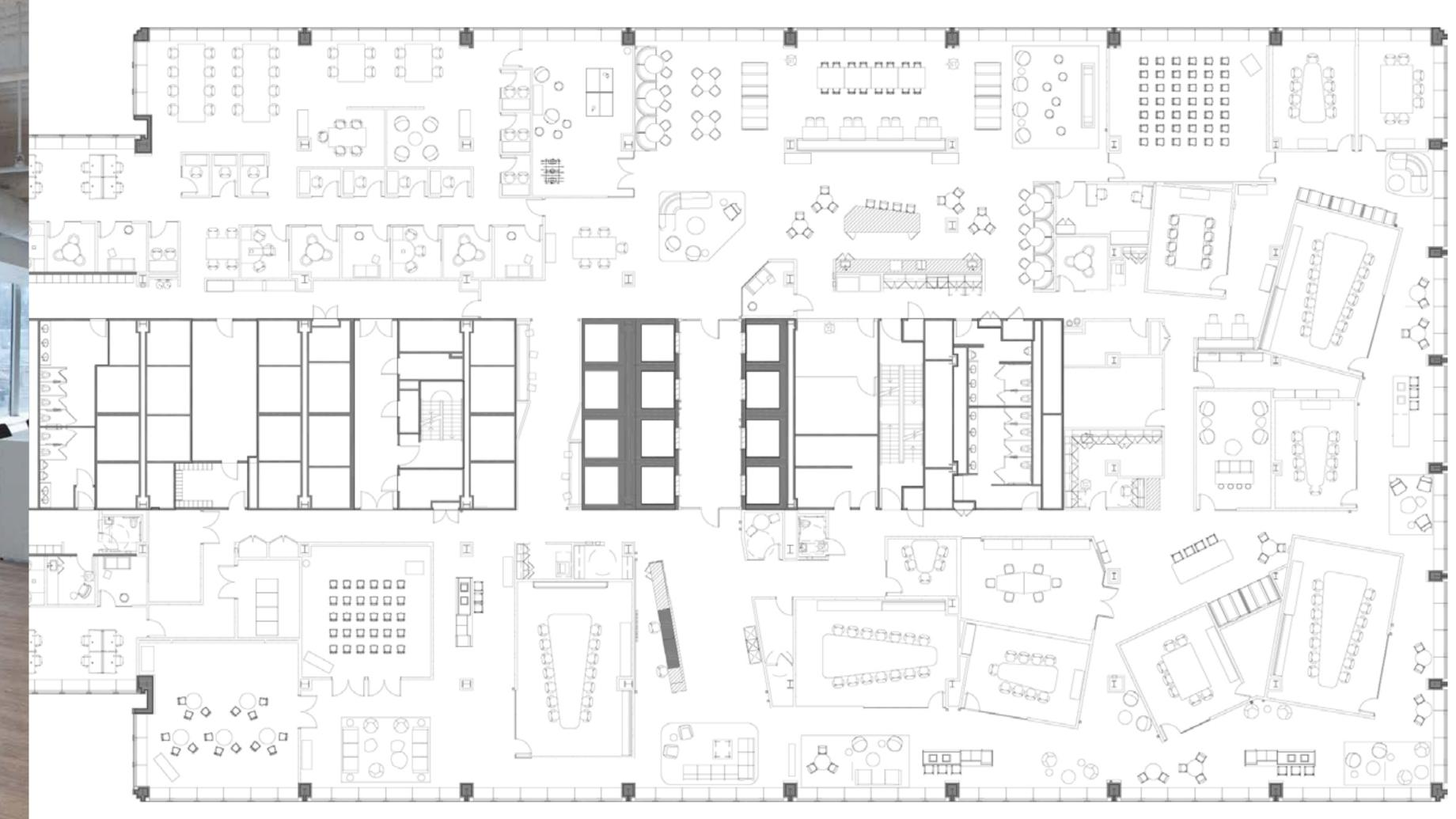


© 2024 Cisco and/or its affiliates. All rights reserved.

### Floor Plan



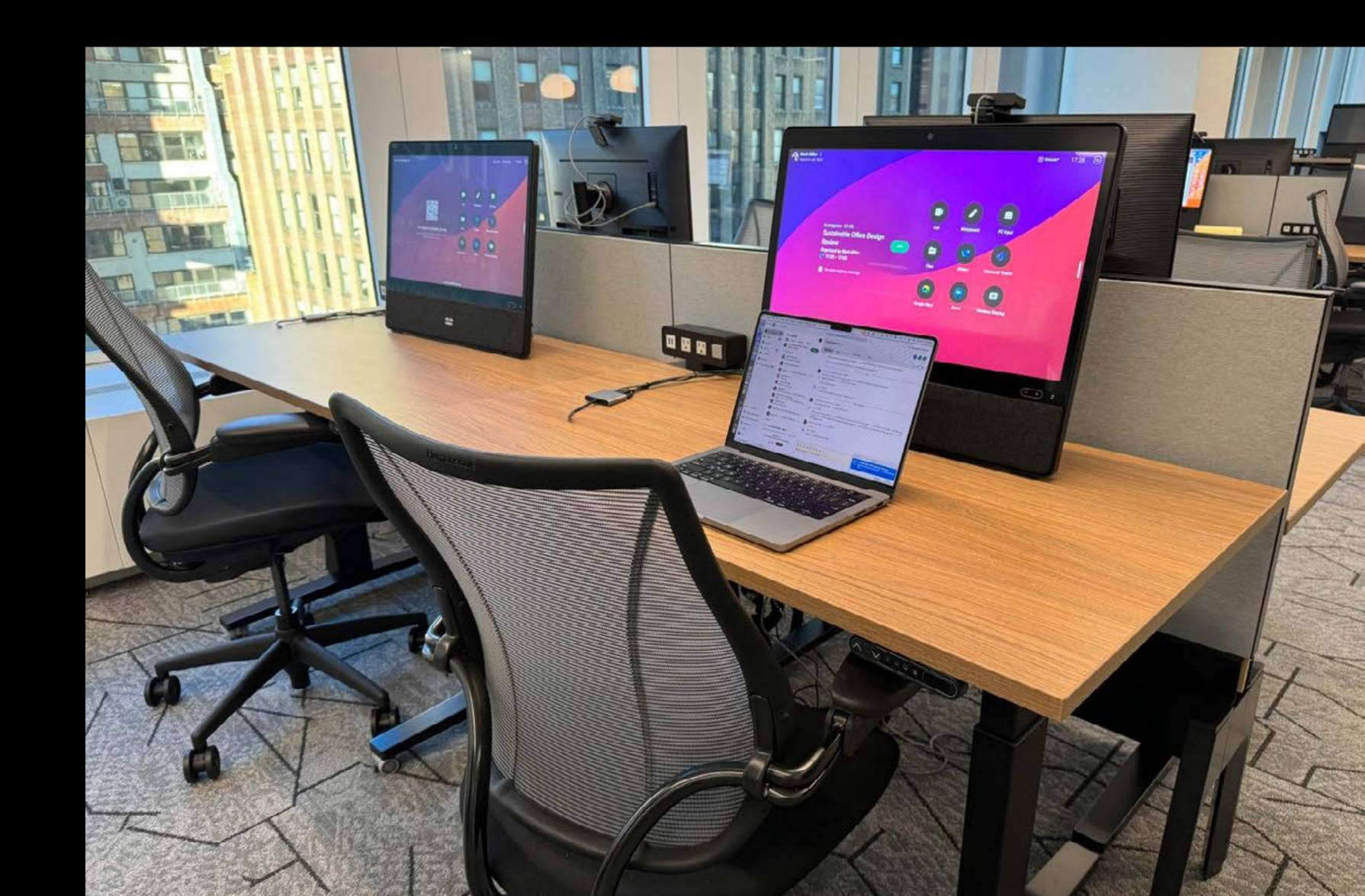




Providing areas for people to do focus work or passively participate in a remote meeting is critical in the hybrid work environment, and the hot desk is the perfect space for these activities.

#### Features

- Cisco Desk or Cisco Desk Camera and 27" Display
- Teknion Navigate Height-Adjustable Table
- Humanscale Liberty Task chair



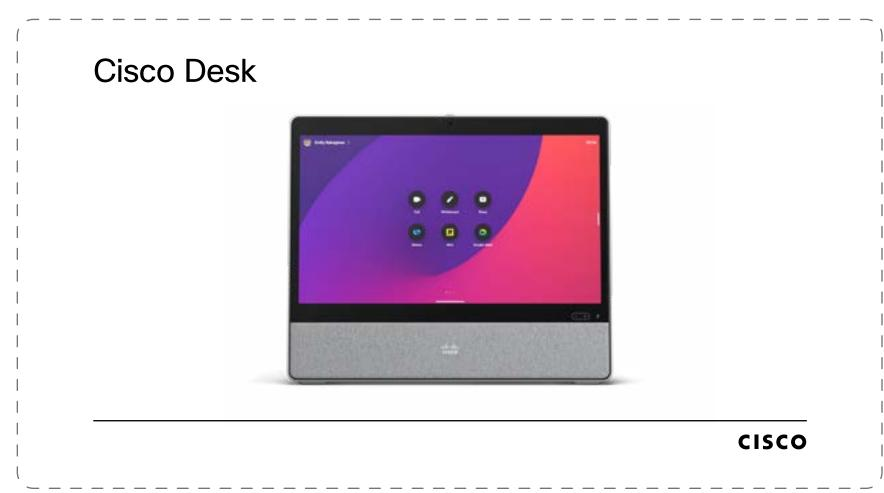
### Hot Desk

### Components





### Option 1





Humanscale Liberty Task Chair

Humanscale

### Option 2



Teknion Navigate
Height Adjustable Table
with PoE conversion kit

PoE Conversion Kit by: **mht** 



teknion

# Quiet Room (1 and 2 Person)

Overview

ılıılı CISCO PAGE 14 / 50

The one and two-person quiet rooms are the perfect space when you need privacy to take a video call, carry out focused work, collaborate with another individual, or simply need a bit more screen space to get your job done.

#### **Features**

- Cisco Desk (1 person) and Desk Pro (2 person)
- Teknion Navigate Height-Adjustable Table
- Allermuir Kin chair



# Quiet Room (1 and 2 Person)

### Components







Allermuir





### Cisco Deskpro

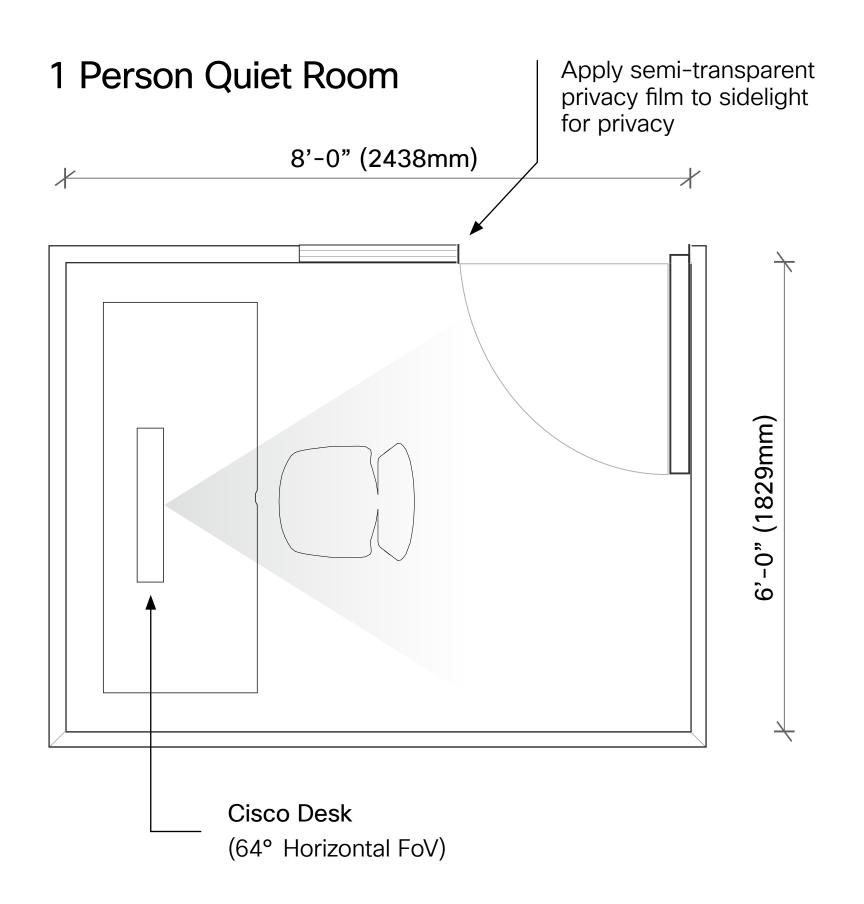


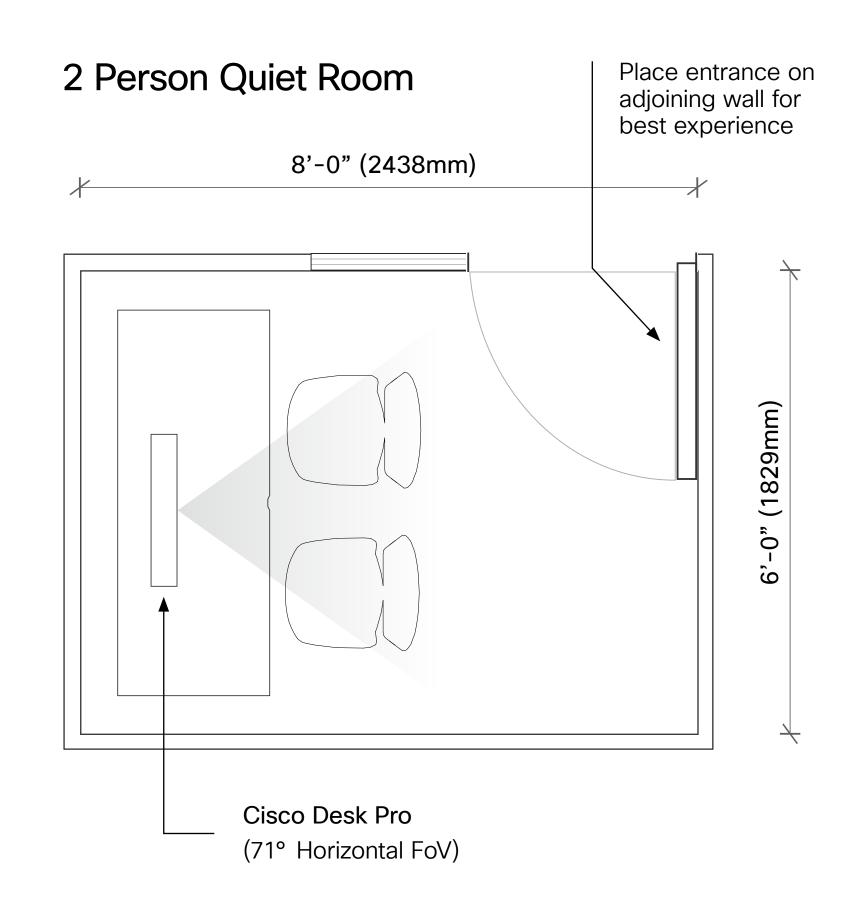
teknion

# Quiet Room (1 and 2 Person)

#### ıllıılıı CISCO







Note: Optimal size is nominal 8'x6' (2438mm x 1829mm), with a 5' (1524mm) table, 1 person room can go to 7'x5' (2134mm x 1524mm) with a 4' (1291mm) table if needed

Room Layout

### Traditional Huddle Room

### Overview

Making it easy for small groups to come together to share information, brainstorm, and solve problems is absolutely critical. In this office, we've replaced personal offices with dozens of huddle rooms and smaller collaboration spaces, each designed for this exact purpose. All of these spaces are video-enabled, ensuring the right resources can come together, regardless of where they are.

The Traditional Huddle Room is the perfect space for small group collaboration, especially when you need to bring in that important remote participant. Wireless sharing allows you to display content effortlessly in local and virtual meetings.

#### Features

- Cisco Room Bar
- Single 43" (3 person) or 50" (4 person) display
- Neinkamper Gateway table
- Teknion Zone chairs



CISCO


### Traditional Huddle Room

### Components





Teknion Zones
Five-Star Caster Base




Seat Upholstery

Maharam Manner

Tidewater

### Nienkamper Gateway Wall Mounted Half Round Table

ıı|ıı|ıı CISCO



50" L X 58" D X 29" H
(1270mm L X 1473mm D X 737mm H)

Laminate top
Wilsonart-Natural Rift 7954-38, fine velvet finish

Base
Black



Power Forum finish Black



teknion



Cisco Room Bar



Single 43" or 50" Display (LG, Panasonic, Samsung, or Sony)







nienkämper

### Traditional Huddle Room

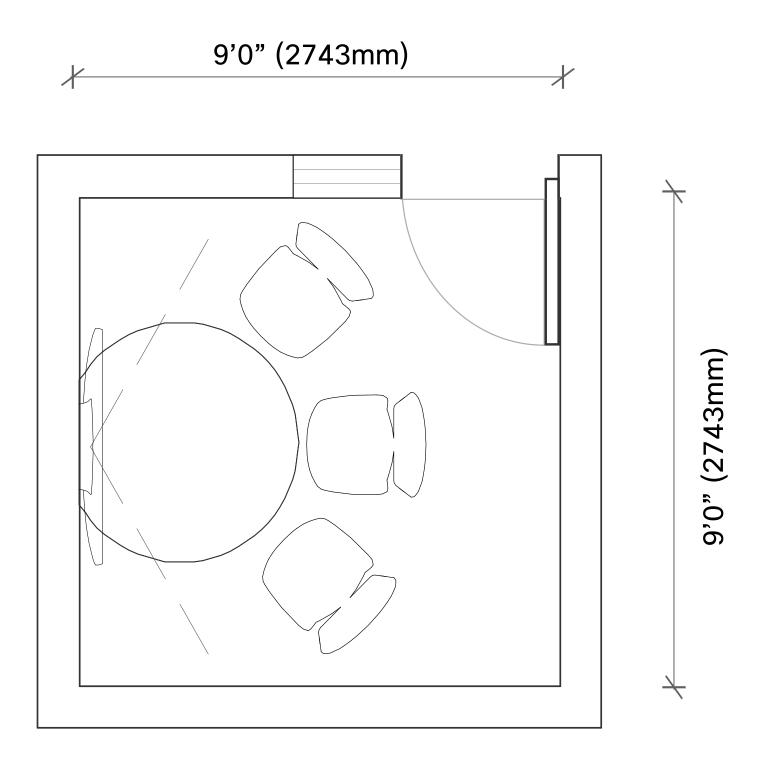
# Room Layout

ıllıılıı CISCO



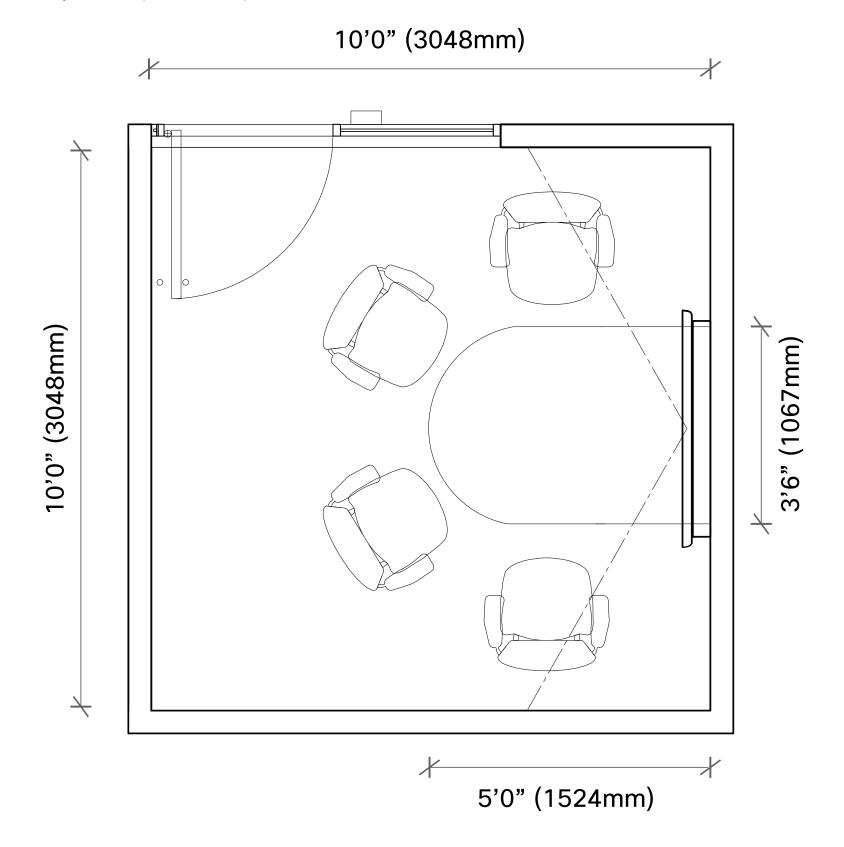
### 9' x 9' (2743mm x 2743mm) Traditional Huddle Room

(3-Chairs)



### 10' x 10' (3048mm x 3048mm) Traditional Huddle Room

Optimal (4-Chairs)



**PAGE** 

20 / 50

### Casual Huddle Room

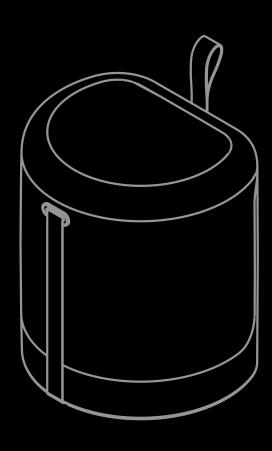
### Overview

The Casual Huddle is specifically designed for that informal meeting with colleagues, even when some of those colleagues are remote.

The soft seat is lightweight and highly flexible, allowing the space to adapt to any and all needs.

#### **Features**

- Cisco Room Bar with a single 55" display (LG, Panasonic, Samsung, or Sony) or Cisco Board Pro 55 on a Salamander EZ Touch Wall Mount
- Stylex Share sectional
- Bernhardt Tour Pouf
- Source International LT Laptop Table





11111111

CISCO

### Casual Huddle Room

### Components

#### ıı|ıı|ıı CISCO







### Option 2





Stylex Share SO-10




Seat Upholstery

Maharam Mode Sycamore

STYLEX



#### Bernhardt Tour CH-36





Bernhardt Excel - Cloud



BERNHARDT design



### Source International LT Laptop Table



Top Natural Rift 7954





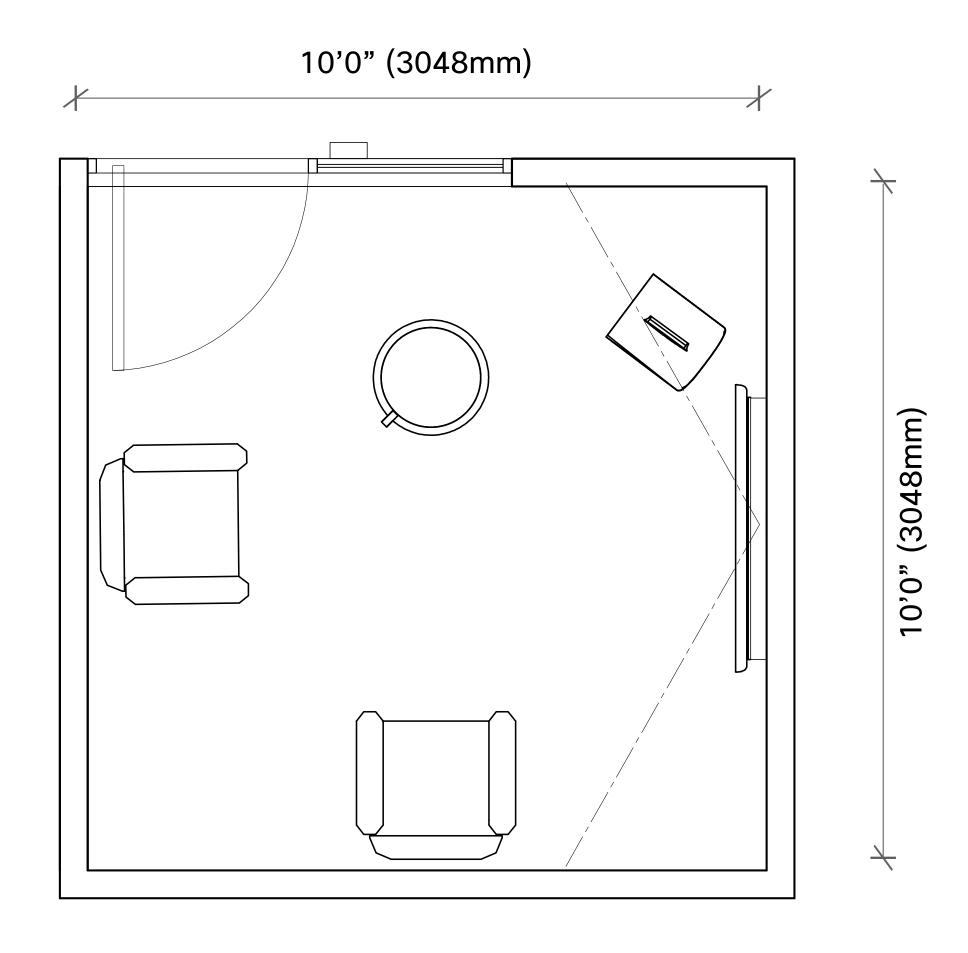
SOURCE

### Casual Huddle Room

Room Layout

ılıılı CISCO





# Brainstorming Huddle Room

Overview

ıllıllı CISCO PAGE 23 / 50

A perfect space for an ad-hoc brainstorming session or when you want to co-create with a colleague on an important project. The Cisco Board Pro is mounted on an adjustable EZ Lift from Salamander Designs, allowing the device to be used both in a standing and seated position

#### **Features**

- Cisco Board Pro 55
- Neinkamper standard height cone table
- Allermuir Kin chairs
- Salamander EZ Touch Wall Mount (optional)



# Brainstorming Huddle Room

### Components





Allermuir Kin (CH-42A)





Upholstery

Maharam

Manner – Tidewater

### Nienkamper | Cone Table



Round Table with Laminate Top

42" DIA X 29" H
(1067mm DIA X 737mm H)

Laminate top

Wilsonart-Frosty White #1573-60

White cone



Power Forum

1 Power module w/3 ports

Finish
White

#### Cisco Board Pro 55



CISCO

Salamander EZTouch Mount



Allermuir

nienkämper

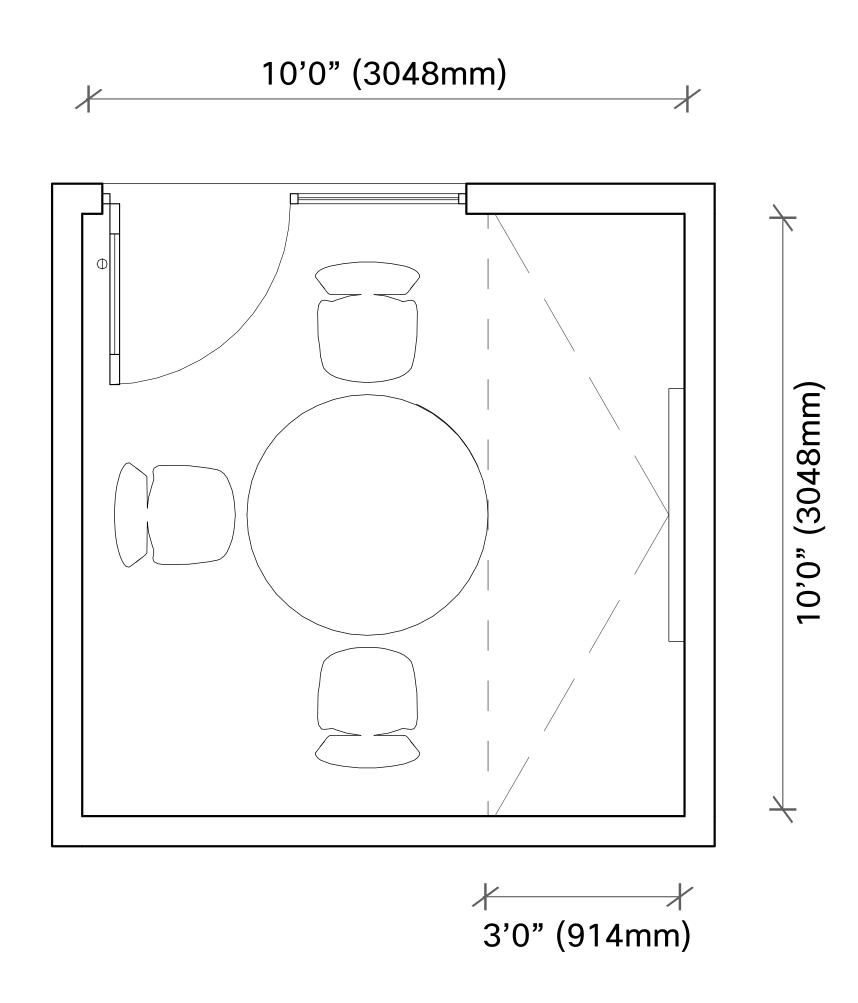


# Brainstorming Huddle Room

Room Layout







### Small Collaboration Room

Overview

ılıılı CISCO PAGE 26 / 50

Small groups get work done. These small collaboration rooms are the perfect setting to bring in-person and remote colleagues together. The 120° field of view of the Cisco Room Bar camera ensures everyone is in view.

#### Features

- Cisco Room Bar
- Single 55" Display (LG, Panasonic, Samsung, or Sony)
- Neinkamper Gateway Table
- Humanscale Freedom Task Chair



### Small Collaboration Room

### Components







#### Humanscale Freedom Task Chair

Armrest/Armpad Advanced Duron Arms with Textile

Frame Color

Polished aluminum with Graphite Trim

Seat Textile

Ticino (Color: Glacier / White)

Humanscale



Cisco Room Bar



Single 55" Display

(LG, Panasonic, Samsung, or Sony)





#### Nienkamper Gateway TB-09



Table with Trapezoid Top, (1) simple forum with wood trough-6 ports

72" L x 32"/55" D x 28-1/2" H (1829mm L x 813mm/1397mm D x 724mm H)

Wood finish top

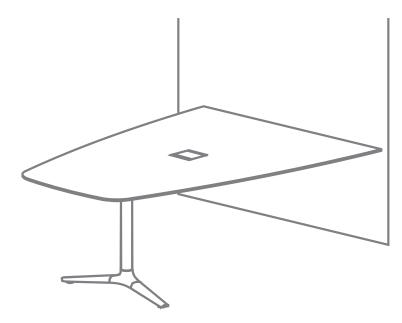
#F18 Natural White Oak

Leg finish



Power Forum finish Black





nienkämper

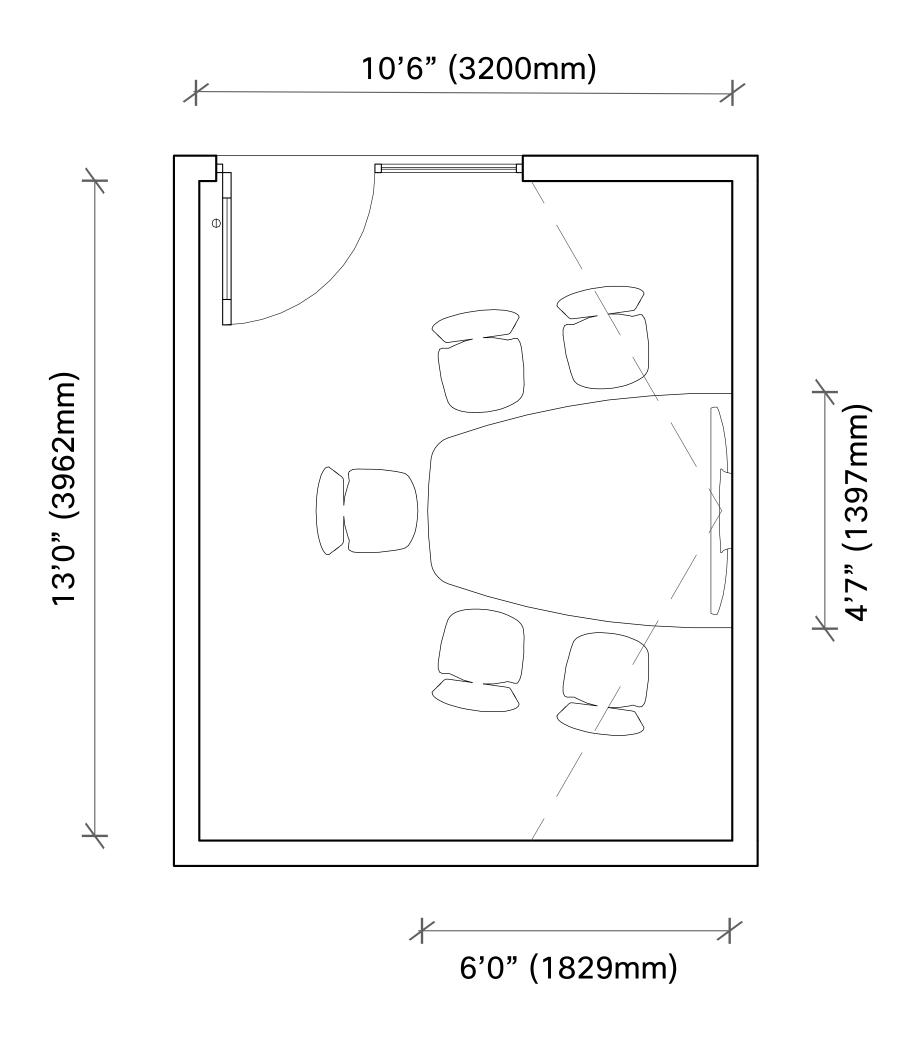
CISCO

### Small Collaboration Room

Room Layout

ıllıllı CISCO





# Medium Collaboration Room - Dual Display




PAGE 29 / 50

The perfect space to bring people together for knowledge sharing or decision making, dual 65" displays allow you to see content and remote participants simultaneously. Trapezoid shaped table ensures everyone can be seen.

#### **Features**

Overview

- Cisco Room Kit EQX (or Room Bar Pro) with dual 65"
   Displays mounted on a Salamander Credenza
- Nienkamper Vox table
- Humanscale Freedom Task chairs



# Medium Collaboration Room - Dual Display

ıı|ıı|ıı CISCO



#### Option 1

Components



#### Option 2



#### Nienkamper Vox Table TB-15



#### Table with Trough: Rectangle Shape and Laminate Top

Accessible Duo bases to conceal stub-up

120" L x 48" D x 28-1/2" H

(3048mm L x 1219mm D x 724mm H)

aminate top

Wilsonart Natural Rift 7954-38, Fine Velvet Finish

Base

Black



5 ports

Power Forum finish

Two Power modules



nienkämper

### Humanscale Freedom Task Chair

Polished aluminum with Graphite Trim

Armrest/Armpad
Advanced Duron Arms with Textile

Frame Color

Seat Textile

Ticino (Color: Glacier / White)

#### Salamander Credenza



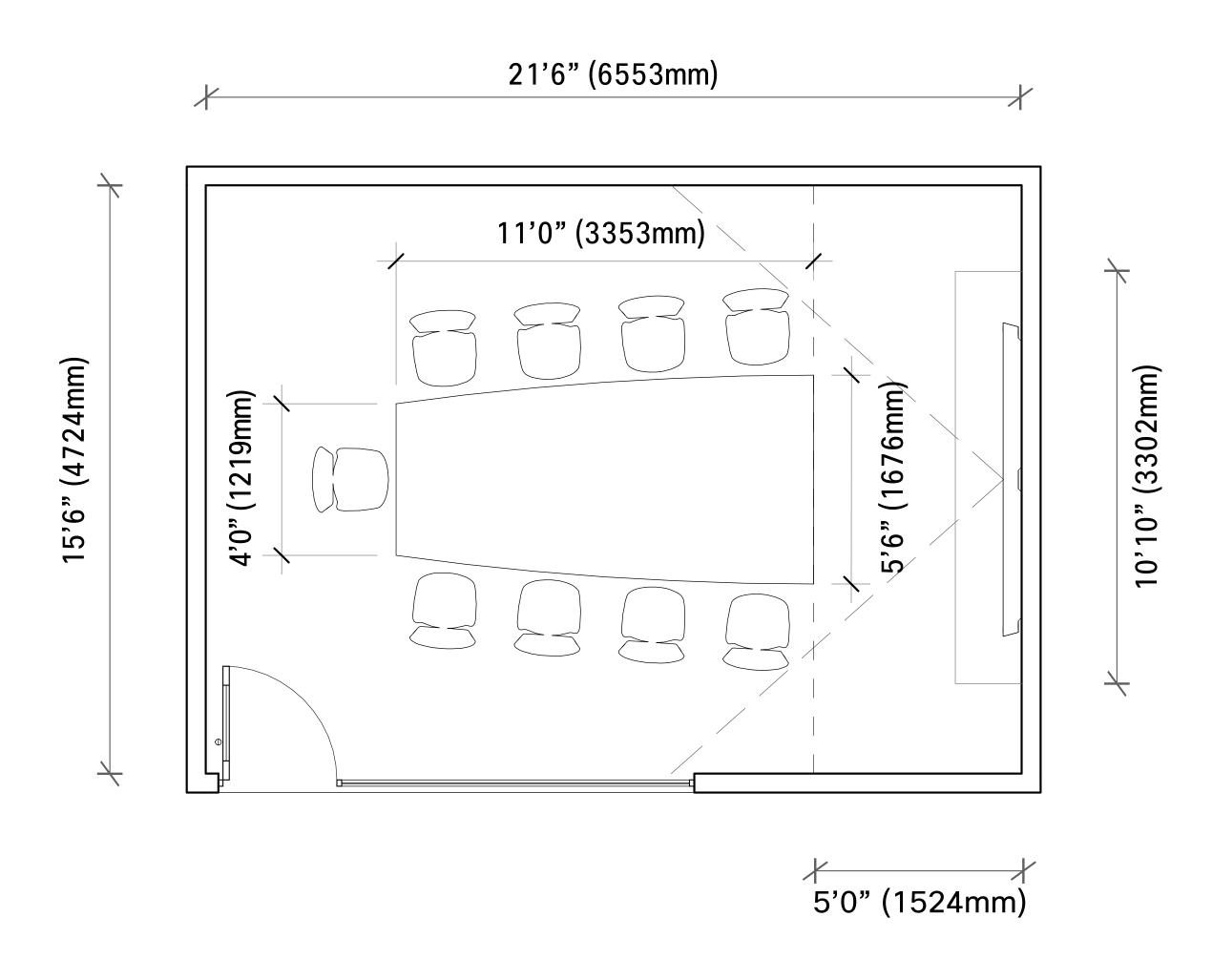




# Medium Collaboration Room - Dual Display

ıllıılıı CISCO





Room Layout

### Medium Collaboration Room - Single Display

Overview

The Medium Collaboration Room with a single display is a great solution when wall space is at a premium. The large display provides ample screen space for both video and content, and when combined with a tapered table both in-person and remote participants are guaranteed to have a great experience.

#### Features

- Cisco Room 70 Single (or Room Bar Pro and 75" display) mounted on a Salamander Designs Credenza
- Nienkamper Vox table
- Humanscale Freedom Task chairs



ıllıılıı CISCO

# Medium Collaboration Room - Single Display

ıllıılıı CISCO



nienkämper

#### Option 1

Components





CISCO

#### Nienkamper Vox Table TB-15



Table with Trough: Rectangle Shape and Laminate Top

Accessible Duo bases to conceal stub-up

120" L x 48" D x 28-1/2" H

(3048mm L x 1219mm D x 724mm H)

Wilsonart Natural Rift 7954-38, Fine Velvet Finish

Base

Black



Power Forum finish

Two Power modules



#### Option 2



Cisco Room Bar Pro

CISCO



Single 75" Display (LG, Panasonic, Samsung, or Sony)

LG Panasonic SAMSUNG SONY



#### Humanscale Freedom Task Chair

Armrest/Armpad Advanced Duron Arms with Textile

Polished aluminum with Graphite Trim

Seat Textile

Ticino (Color: Glacier / White)

#### Salamander Credenza

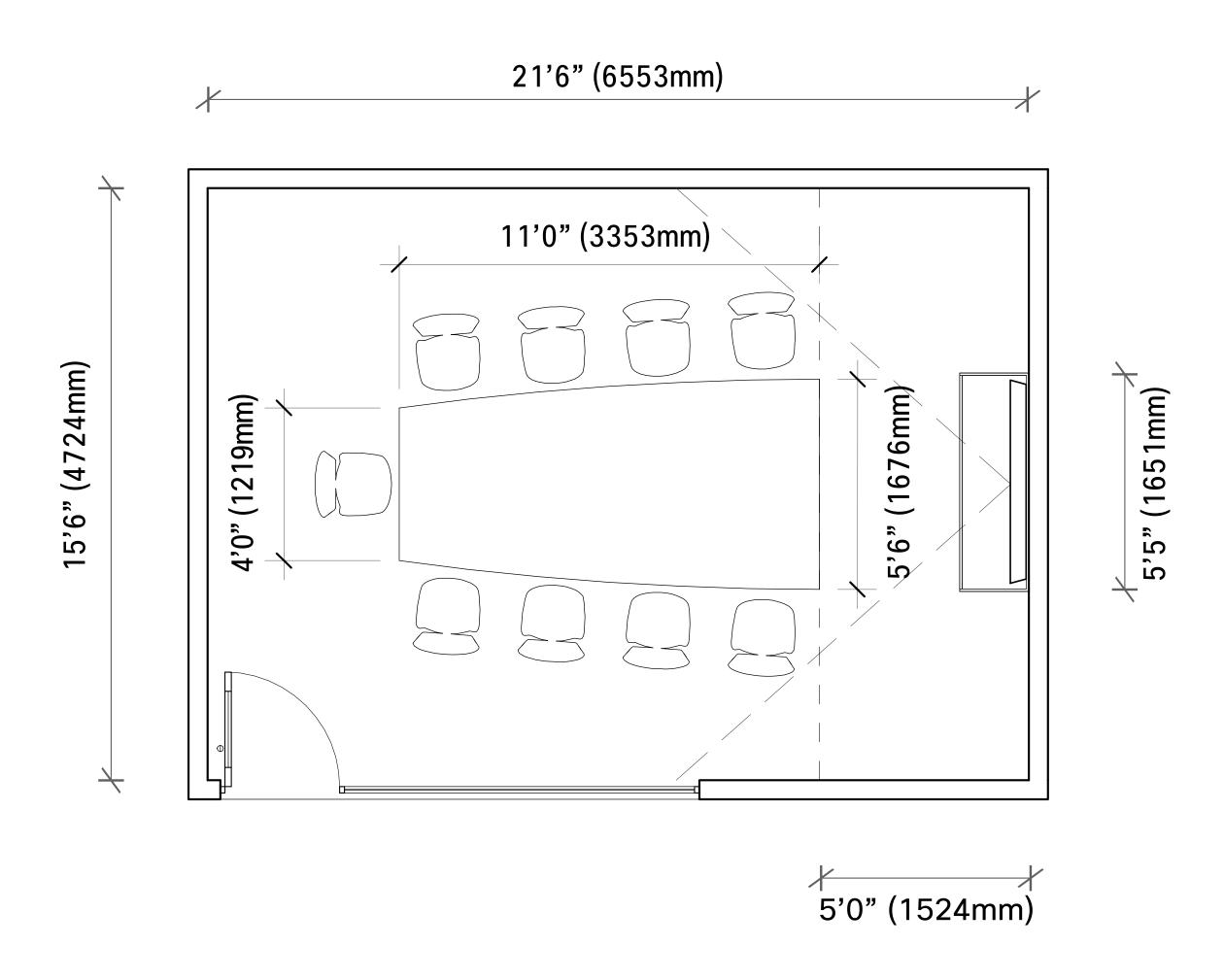




# Medium Collaboration Room - Single Display

ıllıılıı CISCO





Room Layout

### Medium Collaboration Room - Video Centric



PAGE 35 / 50

The video-centric collaboration room is perfect for decision-making meetings. The horizontal table creates the effect of everyone sitting around a table. Dual 65" displays ensure that remote participants, as well as content, can be seen by all.

#### **Features**

Overview

- Cisco Room Kit EQX (or Room Bar Pro) with dual 65" Displays mounted on a Salamander Credenza
- Nienkamper Vox table
- Humanscale Freedom Task chairs



### Medium Collaboration Room - Video Centric

ıı|ıı|ıı CISCO



#### Option 1

Components



#### Nienkamper Vox Table TB-15



#### Table with Trough: Rectangle Shape and Laminate Top

Accessible Duo bases to conceal stub-up

120" L x 48" D x 28-1/2" H

(3048mm L x 1219mm D x 724mm H)

Laminate to:

Wilsonart Natural Rift 7954-38, Fine Velvet Finish

Base

Black

Two Power modules 5 ports

Power Forum finish Black

nienkämper

#### Option 2





#### Humanscale Freedom Task Chair

Armrest/Armpad
Advanced Duron Arms with Textile

Frame Color

Polished aluminum with Graphite Trim

Seat Textile

Ticino (Color: Glacier / White)

#### Salamander Credenza

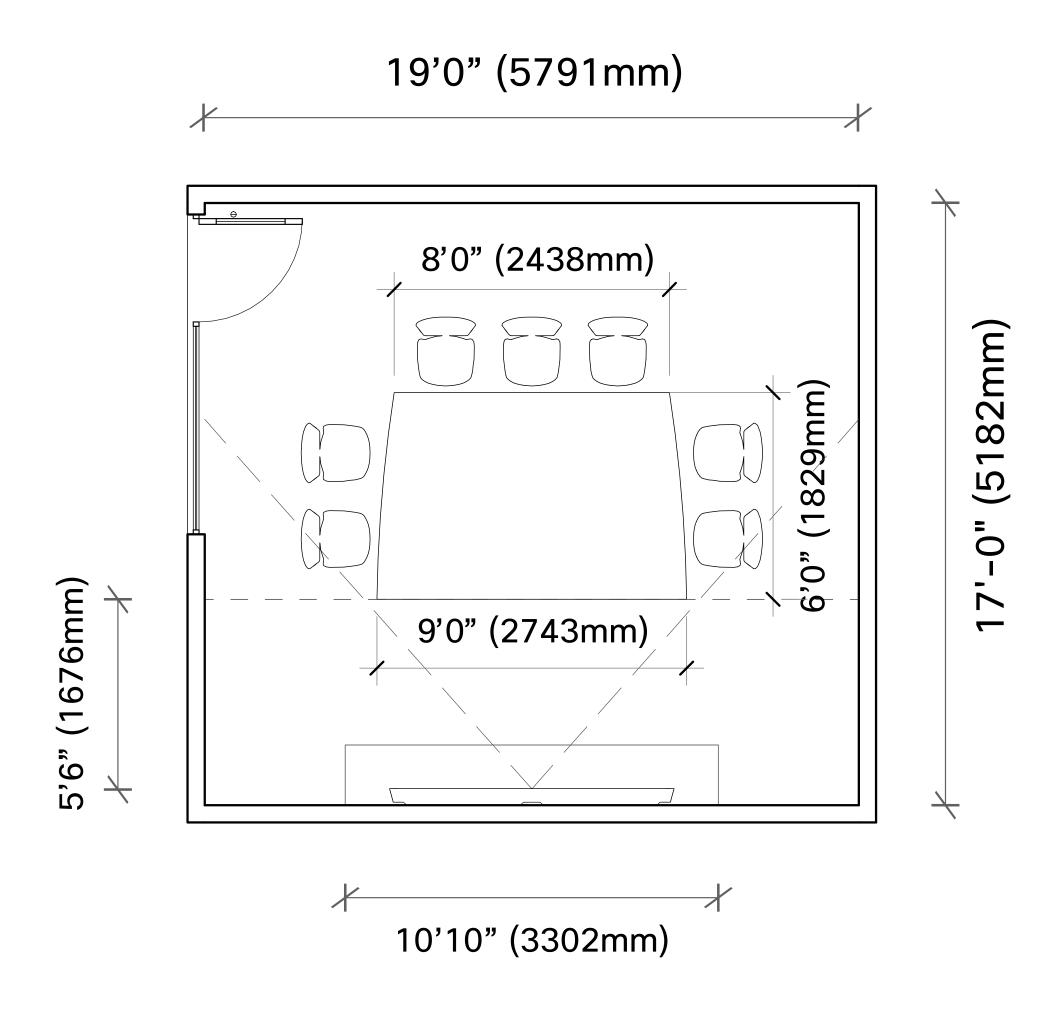




# Medium Collaboration Room - Video Centric







Room Layout

# Medium Brainstorming Room

Overview

ıı|ıı|ıı CISCO PAGE 38 / 50

This brainstorming space is built for when larger groups need to ideate. The table orientation and shape ensure everyone can be seen and heard, and the density of the space is gracious, allowing ample space to move within the room. The Cisco Board is multi-functional, enabling video calls, content sharing, and whiteboarding.

#### **Features**

- Cisco Board Pro 75 wall mounted
- Nienkamper Vox table
- Humanscale Freedom Task Chairs



# Medium Brainstorming Room

### Components





### Humanscale Freedom Task Chair

Armrest/Armpad Advanced Duron Arms with Textile Frame Color Polished aluminum with Graphite Trim Seat Textile

Ticino (Color: Glacier / White)

Humanscale

### Nienkamper Vox Table TB-15



#### Table with Trough: Rectangle Shape

Accessible Duo bases to conceal stub-up 120" L x 48" D x 28-1/2" H (3048mm L x 1219mmz D x 724mm H)

Wilsonart Natural Rift 7954-38, Fine Velvet Finish

#### Base

Black



Two Power modules 5 ports



Power Forum finish

nienkämper

### Cisco Board Pro 75



CISCO

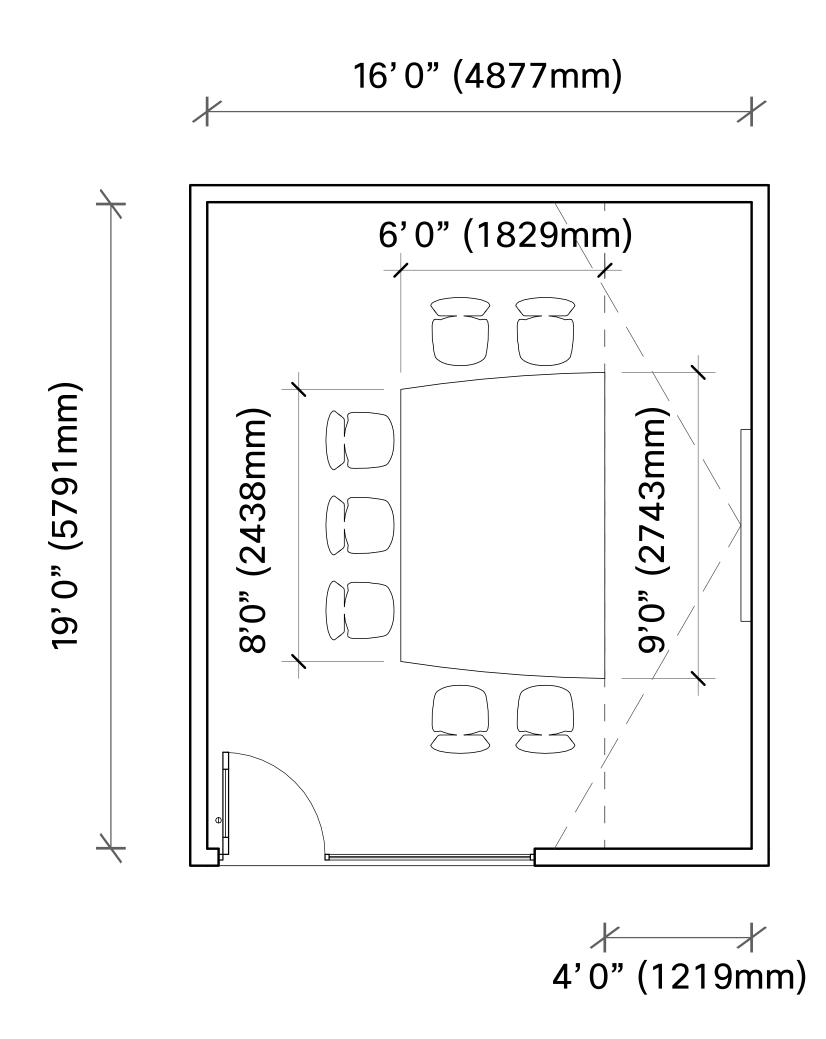
CISCO

# Medium Brainstorming Room

Room Layout

ılıılı CISCO





# Large Collaboration Room

Overview

ıllıılı CISCO PAGE 41 / 50

A collaboration space specifically designed for large groups, dual screens allow in-person attendees to see both remote participants and content, and the tapered table shape ensure remote participants can see everyone in the room. The rear-mounted Cisco TelePresence Precision 60 Camera automatically captures presenters as they move in the front of the room. The optional Cisco Board Pro, operating in companion mode, allows co-creation capabilities to be brought into a video meeting.

#### **Features**

- Cisco Room 70D G2 w/ Wall Stand or Cisco Room Kit EQX with dual 75" displays
- Cisco Board Pro 75 (In Companion Mode)
- Rear-mounted Cisco TelePresence Precision 60 Camera
- Salamander Infiniti Table
- Humanscale Freedom Task Chairs with headrests



# Large Collaboration Room

## Components





### Option 1



### Cisco Board Pro 75



### Cisco TelePresence Precision 60 Camera



CISCO


### Option 2



### Humanscale Freedom Task Chair with Headrest

Armrest/Armpad
Advanced Duron Arms with Textile
Frame Color
Polished aluminum with Graphite Trim
Seat Textile
Ticino (Color: Glacier / White)

### Salamander Infiniti Table

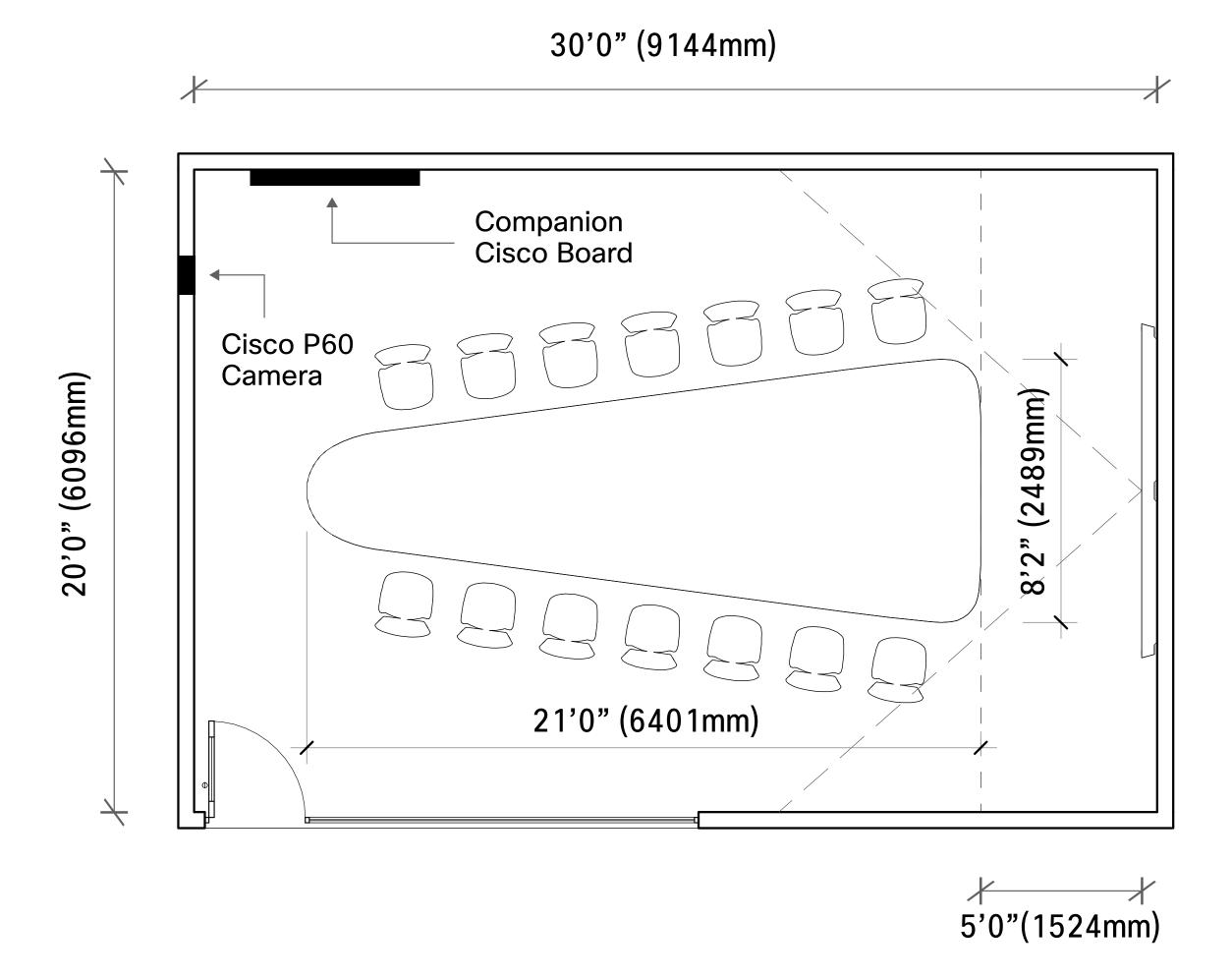


Humanscale



# Large Collaboration Room

Room Layout








ılıılı CISCO

A perfect space for a team meeting or when colleagues want to get together to share ideas. The informal setting, the mix of seating types, and varying postures provide choice. The Cisco Board Pro 75 is the perfect multi-functional device for the space.

### Features

- Cisco Board Pro 75
- National Strassa
- Bernhardt Chiara
- Bernhardt Chance
- Stylex Share 3-Seater
- Teknion Sprout Stool
- Bernhardt Clue





**PAGE** 

44 / 50

# Innovation Suite

# Components

# ıllıılıı CISCO



### Kimball Strassa Table



84" W x 24" D x 41" H (2134mm W x 610mm D x 1041mm H)

**■ Kimball**\*International





**Teknion Sprout Stool** 



Bernhardt Clue

Bernhardt Chiara



Bernhardt Chance

CISCO



teknion



Stylex Share 3-Seater

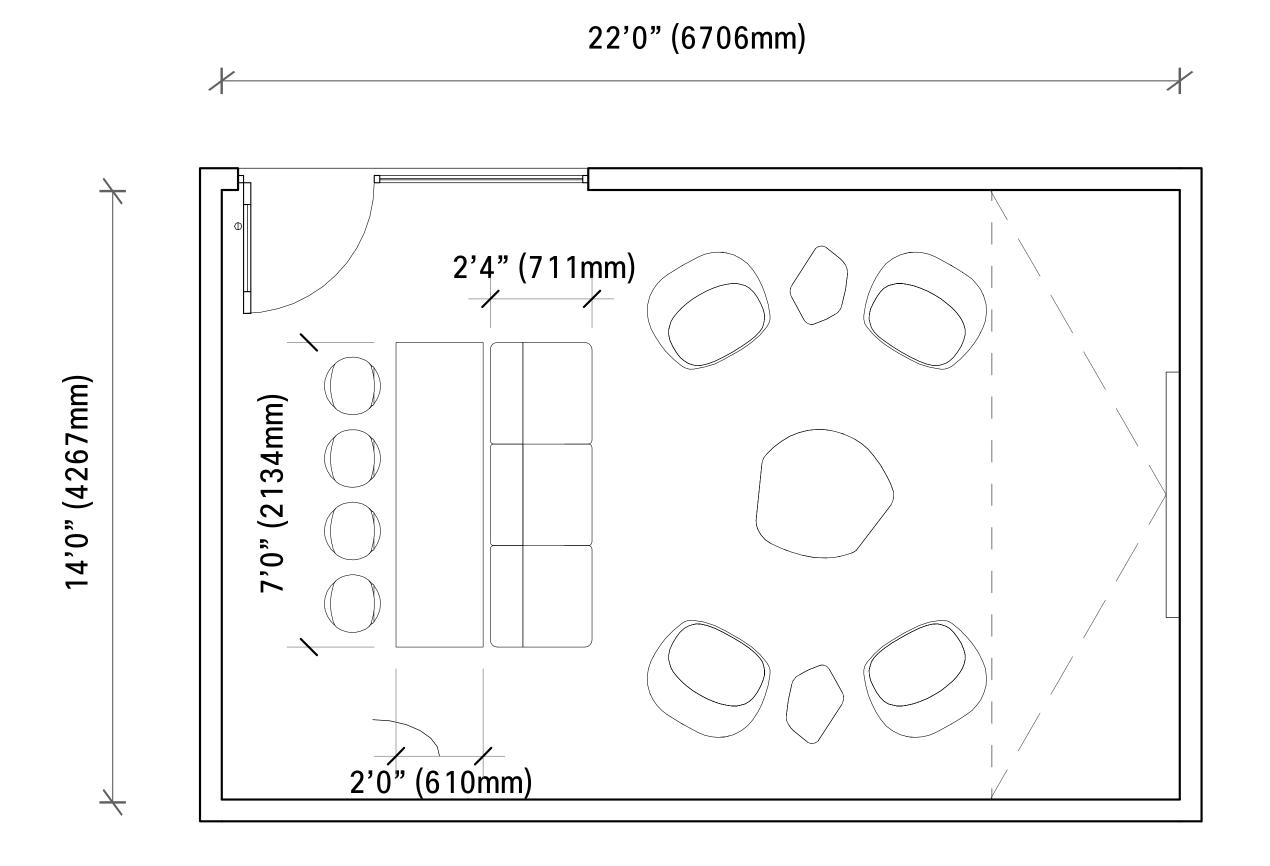


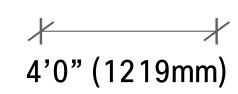
STYLEX

BERNHARDT design

# Innovation Suite

# Room Layout







ıı|ıı|ıı CISCO

# Training Room

### Overview

Designed for delivering true hybrid learning events, this training room leverages three large displays, multiple cameras, and Cisco's "Classroom" mode to provide an unparalleled experience to all participants. The solution supports multiple learning scenarios, including local presenter to a local audience, local presenter to a local and remote audience, remote presenter to a local and remote audience, and discussion mode. In the meeting, whiteboarding and annotation are supported by the Cisco Board Pro operating in Companion Mode.

#### **Features**

- Cisco Room Kit Pro
- Wall mounted Cisco Quad Cam
- Triple 85" Displays (LG, Panasonic, Samsung, or Sony)
- Rear mounted 65" display (confidence monitor)
- Cisco Ceiling Microphones
- JBL or Extron Soundfield (26CT) ceiling speakers with amplifier
- Overhead mounted Cisco TelePresence Precision 60 Camera
- Wall mounted Cisco Board Pro 75
- Teknion Expansion Training tables
- National Jiminy Flip Nesting chairs



ılıılı CISCO

# Training Room

# Components







Cisco Board Pro 75



Cisco Room Kit Codec Pro



Dual 75" Displays

(LG, Panasonic, Samsung, or Sony)

LG Panasonic SAMSUNG SONY

Teknion Expansion Training table



Cisco Ceiling Microphones



Cisco TelePresence Precision 60 Camera

CISCO



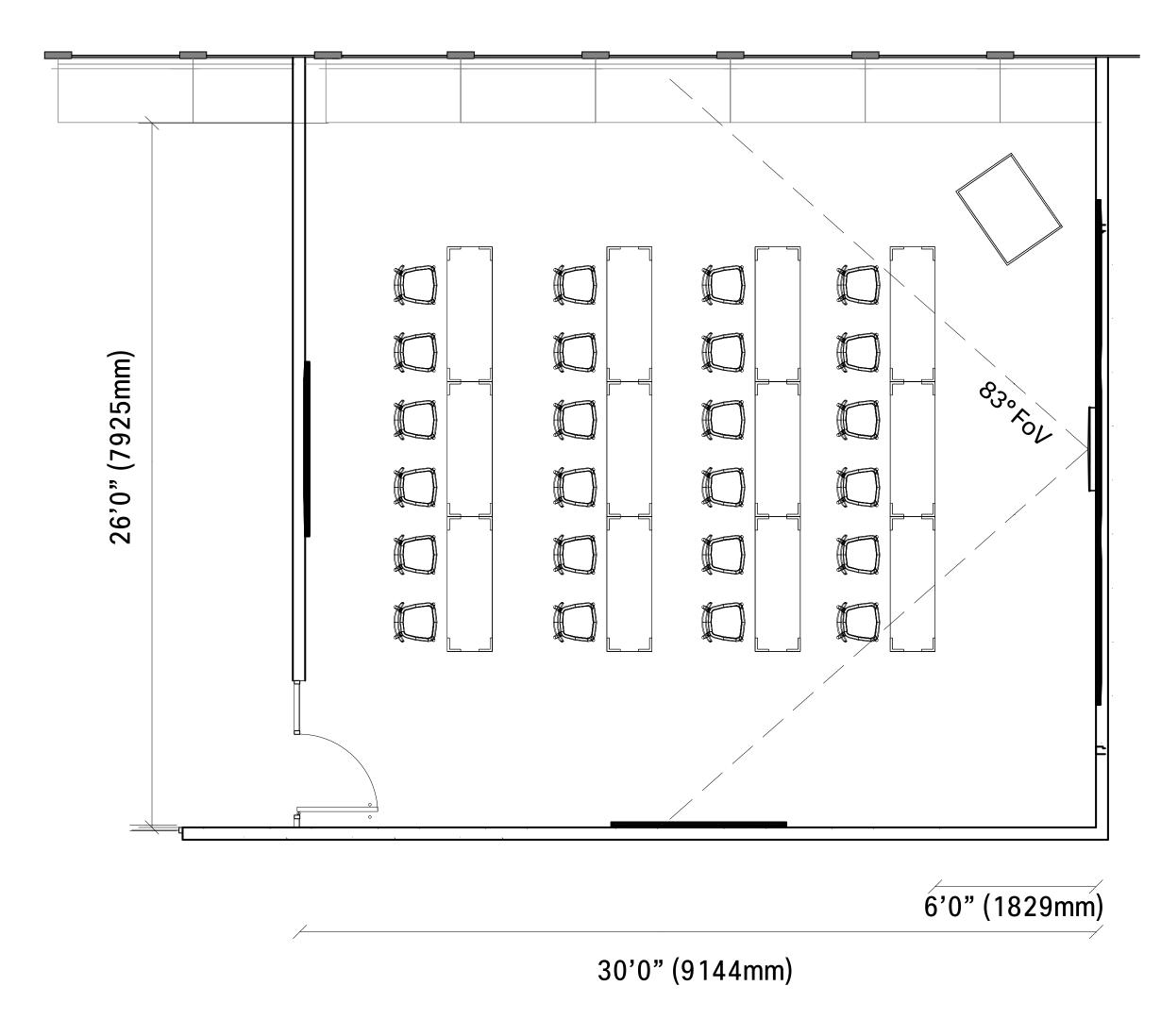
teknion

# Training Room

Room Layout











PAGE 50 / 50

### Resources

Cisco.com

Cisco Workspaces

Best Practices for Creating Effective Video-enabled Rooms

© 2024 Cisco and/or its affiliates. All rights reserved. Cisco, the Cisco logo, Webex by Cisco, and Webex are trademarks or registered trademarks of Cisco and/or its affiliates in the U.S. and other countries. To view a list of Cisco trademarks, see the Trademarks page on the Cisco website. Third-party trademarks mentioned are the property of their respective owners. The use of the word "partner" does not imply a partnership relationship between Cisco and any other company. (2106R)

The intent of this document is to highlight the details, components and partners used in the creation of New York Penn1. Any reference herein to any specific commercial products or service does not necessarily constitute or imply its endorsement or recommendation.

Version 21 (September 10, 2024) © 2024 Cisco and/or its affiliates. All rights reserved.

